

Kitchen restoration details ALEXANDRA RD. ESTATE

Concrete tiled worktop

Plywood sliding door in beech rails top and bottom

Plywood shelf with beech lipping front and back

- Plywood division panel

Beech end verticals to

division panel

- Chipboard base component

- Painted plinth

·----**/**----**/**

542

Cross section

Beech handles

date client
Dec 2015 LB CAMDEN

scale drawing
1:5@A1 Base cupboard, A1 Sheet 2

drawn checked drawing number rev
KS JM 2504_A_522 P2

Levitt Bernstein
1 Kingsland Passage
London
E8 2BB

t: 020 7275 7676
f: 020 7275 9348
w: levittbernstein.co.uk
e: post@levittbernstein.co.uk

standard notes

Do not scale this drawing.
 All dimensions must be checked on site and any discrepancies verified with the architect.
 Unless shown otherwise, all dimensions are to structural surfaces.

THIS IS NOT A CONSTRUCTION DRAWING, IT IS
UNSUITABLE FOR THE PURPOSE OF CONSTRUCTION
AND MUST ON NO ACCOUNT BE USED AS SUCH

drawing notes

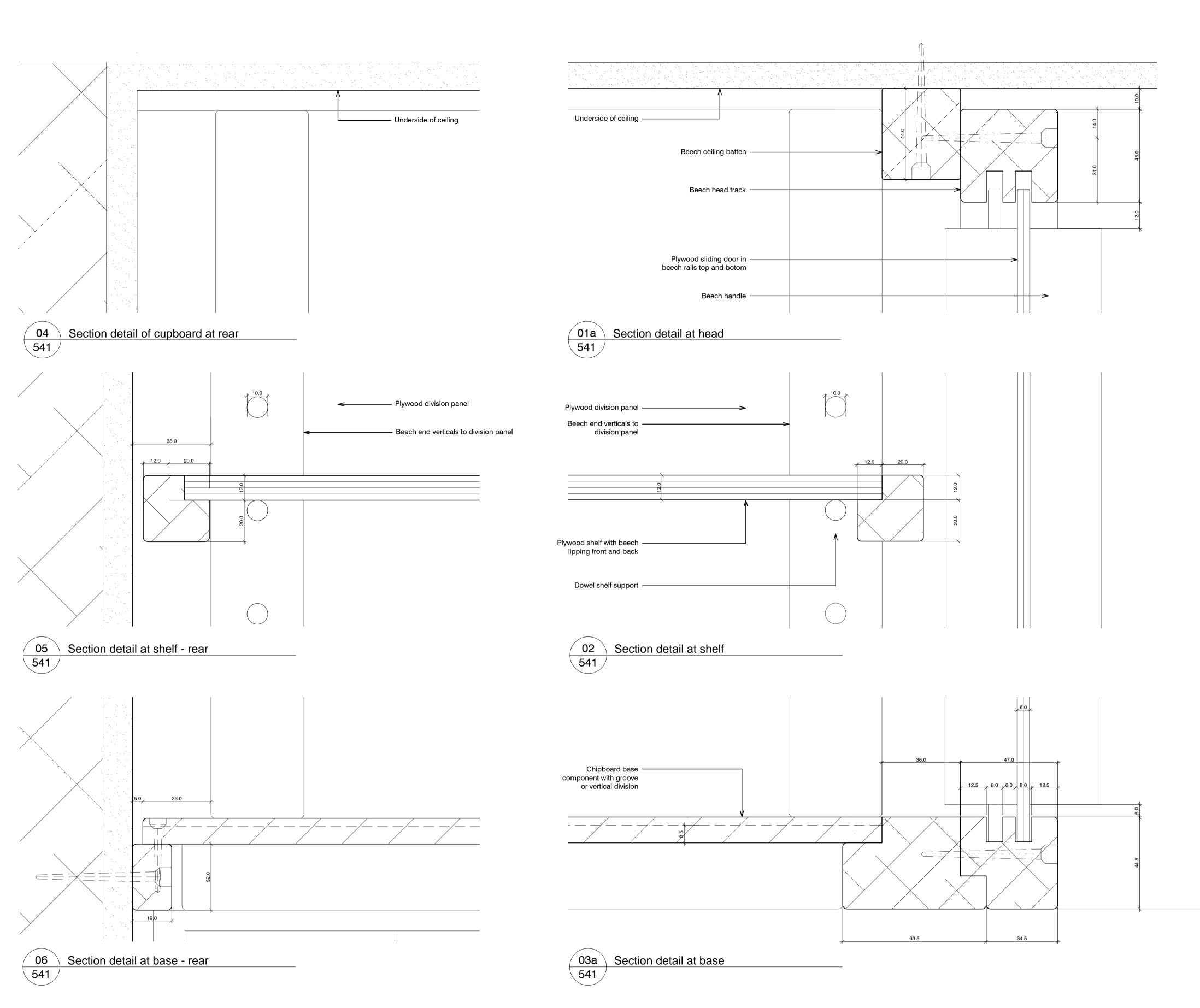
Note that these drawings show typical dimensions whereas dwelling will vary in particular, to suit the curvature of the railway line adjacent.

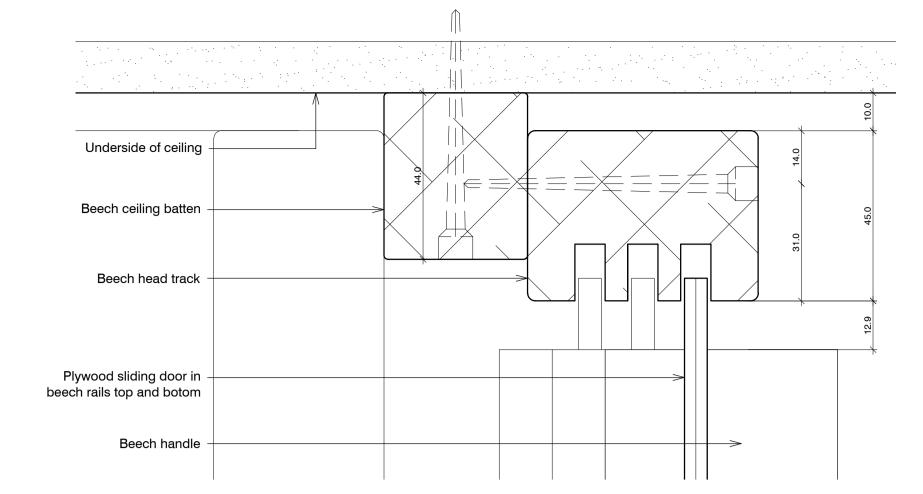
2. Services routes cannot be confirmed until full, invasive surveys are undertaken. Services are therefore shown indicatively.

revisions

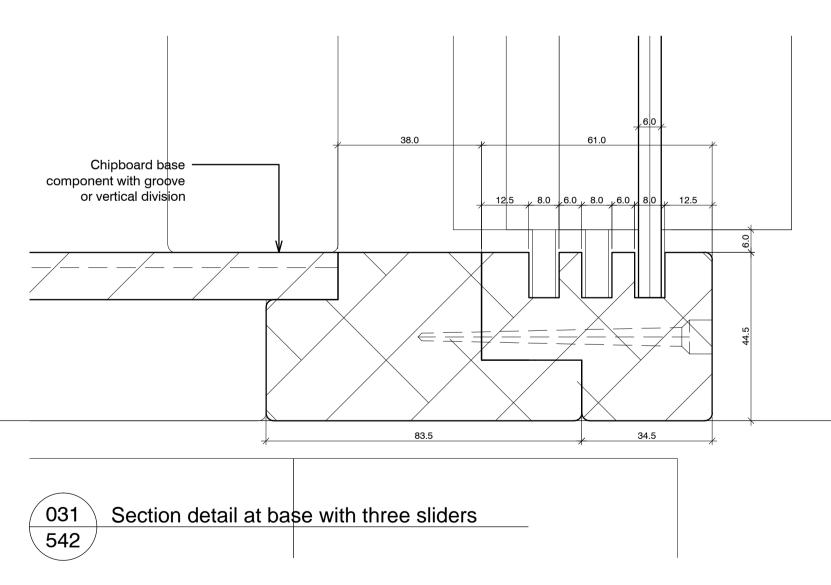
C1 13.11.2015 Issued for constructionP1 27.11.2015 Draft issue for HPA application

P2 15.12.2015 HPA Submission





Section detail at head with three sliders 541



Kitchen restoration details ALEXANDRA RD. ESTATE

LB CAMDEN 1 Kingsland Passage Dec 2015 E8 2BB scale 1:1@A1 Restored cupboards: Sections 1 t: 020 7275 7676 f: 020 7275 9348 w: levittbernstein.co.uk drawn checked drawing number 2504_A_541 e: post@levittbernstein.co.uk Levitt Bernstein J:\2504 Alexandra Road Estate Management Guidelines\CAD\AutoCAD\1 Architecture

standard notes

 Do not scale this drawing. 2. All dimensions must be checked on site and any discrepancies verified with the architect. 3. Unless shown otherwise, all dimensions are to structural surfaces.

THIS IS NOT A CONSTRUCTION DRAWING, IT IS UNSUITABLE FOR THE PURPOSE OF CONSTRUCTION AND MUST ON NO ACCOUNT BE USED AS SUCH.

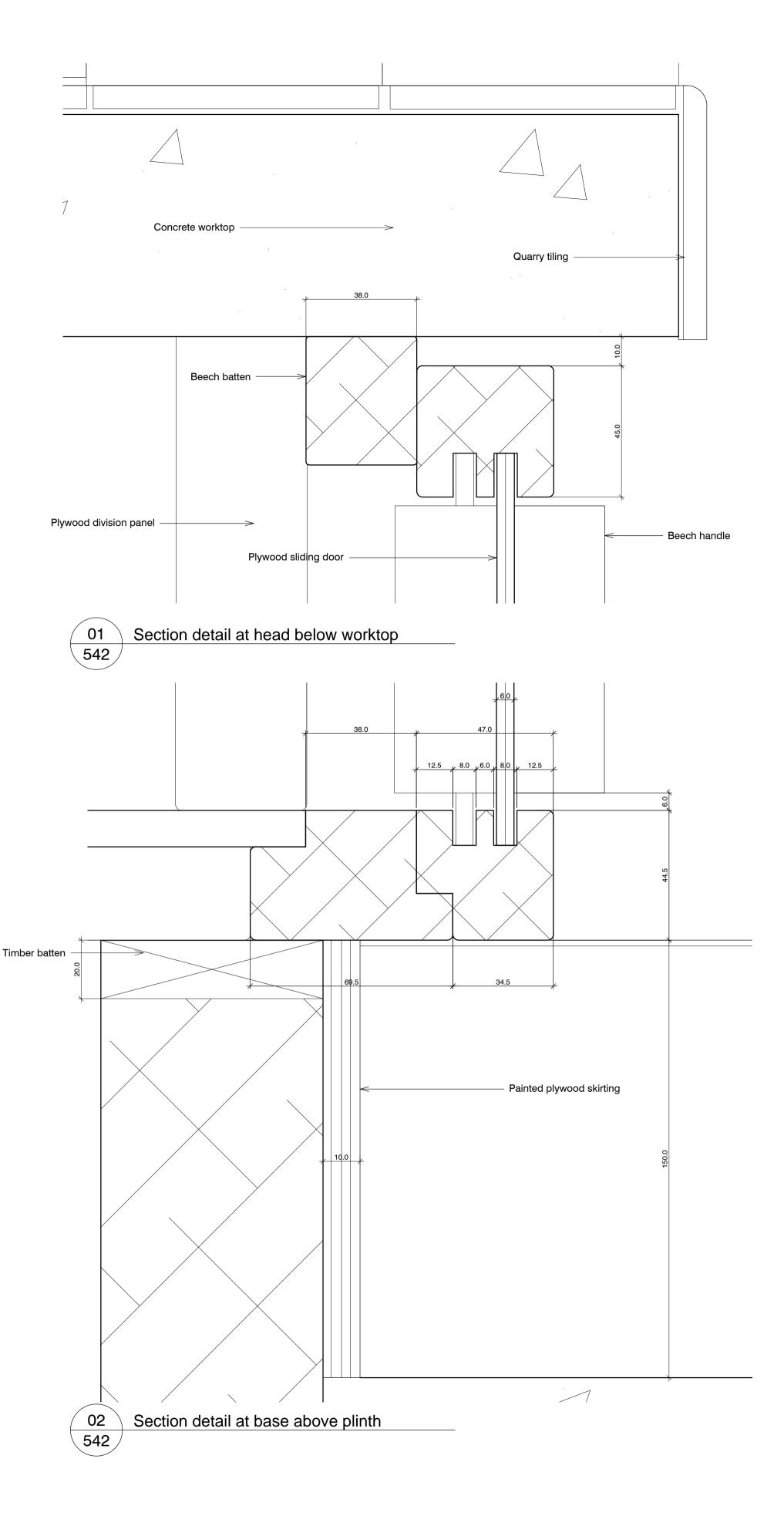
drawing notes

1. Note that these drawings show typical dimensions whereas dwelling will vary in particular, to suit the curvature of the railway line adjacent.

2. Services routes cannot be confirmed until full, invasive surveys are undertaken. Services are therefore shown indicatively.

revisions

C1 13.11.2015 Issued for construction P1 27.11.2015 Draft issue for HPA application P2 15.12.2015 HPA Submission



standard notes

1. Do not scale this drawing. 2. All dimensions must be checked on site and any discrepancies verified with the architect. 3. Unless shown otherwise, all dimensions are to structural surfaces.

THIS IS NOT A CONSTRUCTION DRAWING, IT IS UNSUITABLE FOR THE PURPOSE OF CONSTRUCTION AND MUST ON NO ACCOUNT BE USED AS SUCH.

drawing notes

- 1. Note that these drawings show typical dimensions whereas dwelling will vary in particular, to suit the curvature of the railway line adjacent.
- 2. Services routes cannot be confirmed until full, invasive surveys are undertaken. Services are therefore shown indicatively.

revisions

- C1 13.11.2015 Issued for construction P1 27.11.2015 Draft issue for HPA application
- P2 15.12.2015 HPA Submission

Kitchen restoration details ALEXANDRA RD. ESTATE

LB CAMDEN Dec 2015 1 Kingsland Passage London E8 2BB scale Restored cupboards: Sections 2 t: 020 7275 7676 1:1@A1 f: 020 7275 9348 drawn checked drawing number w: levittbernstein.co.uk 2504 A 542 e: post@levittbernstein.co.uk J:\2504 Alexandra Road Estate Management Guidelines\CAD\AutoCAD\1 Architecture Levitt Bernstein