

London 16 Lambton Place Notting Hill London W11 2SH T +44 (0)20 7229 3125

Oxford Chandos Yard 83 Bicester Road Long Crendon HP18 9EE T +44 (0)1844 203310

W www.wolffarchitects.co.uk E info@wolffarchitects.co.uk

This drawing is protected under Copyright and at no time should any portion be reproduced or copied without the permission of the Architect (Design Copyright Act 1968). It must not be used for purposes other than that for which it is provided. It is supplied without liability for any errors or omissions. All dimensions to be checked on site. omissions. All dimensions to be checked on site.

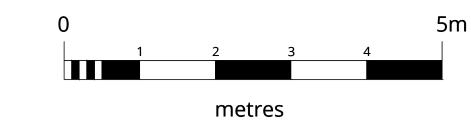


14 Templewood Avenue, NW3

09.02.24 Date

Drawing Title
Existing Front Elevation

Status Pre-Planning			
Drawn by	Checked by <b>EW</b>	Scale <b>1:50</b>	@ <b>/</b>
Project No. 2320 -	Work Stage PL -	Dwg. No. 120	- I





London 16 Lambton Place Notting Hill London W11 2SH T +44 (0)20 7229 3125


Oxford Chandos Yard 83 Bicester Road Long Crendon HP18 9EE T +44 (0)1844 203310

W www.wolffarchitects.co.uk E info@wolffarchitects.co.uk

This drawing is protected under Copyright and at no time should any portion be reproduced or copied without the permission of the Architect (Design Copyright Act 1968). It must not be used for purposes other than that for which it is provided. It is supplied without liability for any errors or omissions. All dimensions to be checked on site.



Outline of existing basement

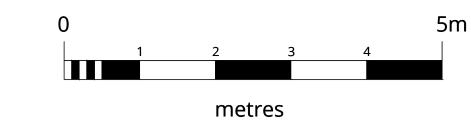


Project Title

14 Templewood Avenue, NW3

Existing Rear Elevation (Section B-B)

Pre-Planr	ning		
Drawn by	Checked by <b>EW</b>	Scale 1:50	@ A1
Project No. 2320 -	Work Stage PL -	Dwg. No. 121	Rev. - <b>0</b>





London 16 Lambton Place Notting Hill London W11 2SH T +44 (0)20 7229 3125


Oxford Chandos Yard 83 Bicester Road Long Crendon HP18 9EE T +44 (0)1844 203310

W www.wolffarchitects.co.uk E info@wolffarchitects.co.uk

This drawing is protected under Copyright and at no time should any portion be reproduced or copied without the permission of the Architect (Design Copyright Act 1968). It must not be used for purposes other than that for which it is provided. It is supplied without liability for any errors or omissions. All dimensions to be checked on site.



# Basement \_\_\_\_\_



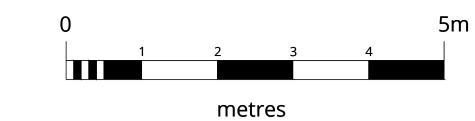
Project Title

14 Templewood Avenue, NW3

Existing Side Elevation (South Facing)

Pre-Planning			
Drawn by	Checked by	Scale	
	EW	1:5	

Orawn by	Checked by	Scale	
D	EW	1:50	@ <b>A</b> 1
Project No.	Work Stage	Dwg. No.	Rev
2320 -	PL -	122	- O



London 16 Lambton Place Notting Hill London W11 2SH T +44 (0)20 7229 3125

Oxford Chandos Yard 83 Bicester Road Long Crendon HP18 9EE T +44 (0)1844 203310

W www.wolffarchitects.co.uk E info@wolffarchitects.co.uk

This drawing is protected under Copyright and at no time should any portion be reproduced or copied without the permission of the Architect (Design Copyright Act 1968). It must not be used for purposes other than that for which it is provided. It is supplied without liability for any errors or omissions. All dimensions to be checked on site.



Access door to existing Basement

Project Title

14 Templewood Avenue, NW3

**09.02.24**Date

Existing Side Elevation (North facing)

Pre-Planr	ning	
Drawn by	Checked by	Scale
ID	EW	1:50