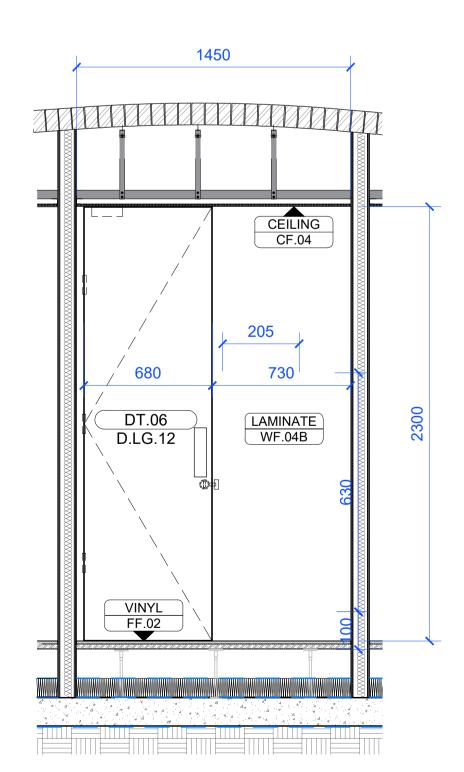
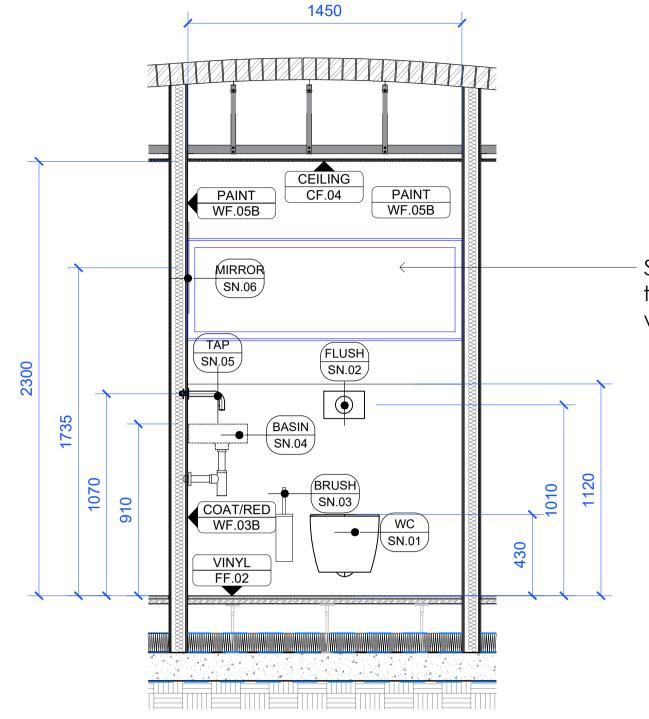


01 Typical Toilet

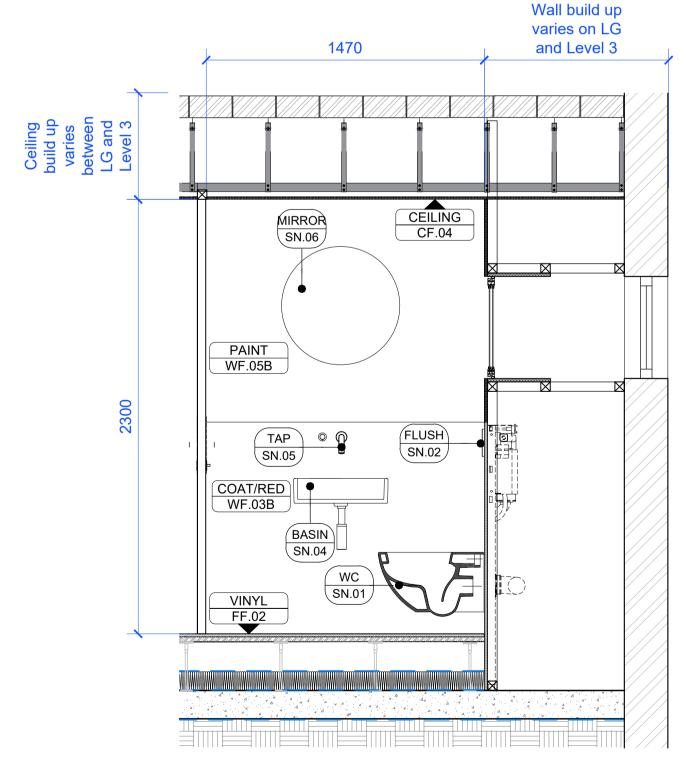


Elevation 02 401 1:20



Secondary glazing to be installed in toilet corresponding to external windows

# Elevation 01 1:20



Elevation 03 401 1:20

### **NOTES**

- Drawings to be read together with Design Intent information and technical drawings
- All drawings shall be read in conjunction with the fire strategy
- All layouts are subject to compliance review by Building Control
- Drawings are based on survey data and review survey data for further details.

- Do not scale from this drawing. All dimensions are to be verified on site before proceeding with the work.

- Architect shall be notified in writing of any discrepancies.

#### **EQUIPMENT SCHEDULE**

**SN-01** Duravit; Happy D.2; Toilet wall mounted Duravit Rimless 255009..00 **SN-01** (Alternative) Ceramic Toilet floor mounted TBC

**SN-02** Dolphin Blue Pneumatic Flush Plate; DB5550.P; Finish TBC **SN-03** Toilet Brush TBC

**SN-04** Duravit; Happy D.2 Handrinse basin wall mounted **SN-05 D**olphin; DB1675 Panel Mounted Mixer Tap; Finish TBC **SN-06** Mirror wall mounted TBC

**SN-07** Toilet Handrail TBC

## **WALL FINISHES KEY**

WF-01A -----WF-01B -----EXPOSED EXISTING WALL EXISTING BRICK WALL CLEAN BRICKWORK (STEAM / WATER) FINISHES (Brickwork) CLEAN GRIT BLASTING

WF-02 RENDER (Waterproofing)

WF-03A -WF-03B -----CEMENTITIOUS WALL COATING - GREY CEMENTITIOUS WALL COATING - RED

WF-04B WF-04A TIMBER VENEER

WF-05B -----WF-05A -----PAINT FINISH - GREY PAINT FINISH - WHITE

WF-06 -----NEW METAL FINISH

### **FLOOR FINISHES KEY**

FF-01 TIMBER FLOORING

OPTION 1: VINYL FLOORING (SLIP RESISTANT) OPTION 2: CERAMIC LARGE TILES (SLIP RESISTANT)

FF-03 TILE FLOORING

### **CEILING FINISHES KEY**

EXPOSED EXISTING CEILING FINISHES (Brickwork)

CF-02 EXPOSED EXISTING CEILING FINISHES (Concrete)

EXPOSED EXISTING CEILING FINISHES (Structural Steel)

CF-04 NEW PLASTERBOARD

**CF-05** 



CFL: +3.11m

DF OG 24.07.2024

DF OG 15.01.2024 By Check Date



# STUDIO GHAZAL





QOB Interiors 3 Marshalsea Road London SEI IEP

RAILPEN

RAILPEN

Camden Works, The Rotunda

42-43 Gloucester Crescent, Camden Town, NW1 7PE

Lower Ground Typical Toilet Elevations

1:20 @ A1 24.07.2024 OG CDW-SGH-PR-LG-DR-A-401 02