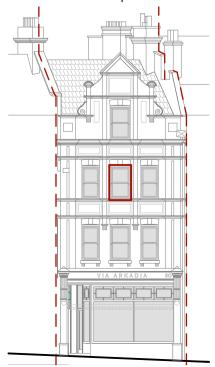
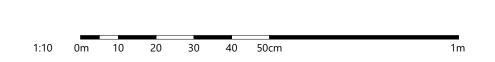


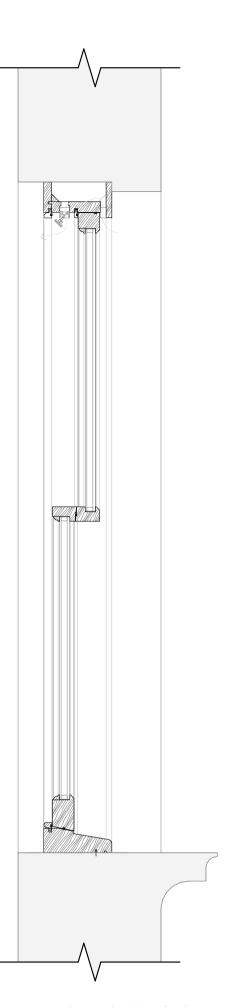
Proposed Box Sash Window, Exterior Elevation, Scale 1:10



Proposed Box Sash Window, Exterior Elevation, Scale 1:10







Proposed Box Sash Window Section, Scale 1:10

DATE

REVISIONS

DRAWING NOT BE SCALED FIGURED DIMENSIONS
ONLY DRAWING NOT TO BE USED FOR LAND TRANSFER
PURPOSES DRAWING TO BE READ IN CONJUNCTION WITH
RELEVANT DRAWINGS AND SPECIFICATIONS.
AREAS AND DIMENSION SHOWN ARE APPROX - SUBJECT TO
DETAILED DESIGN

WEAVE ARCHITECTS

Studio 117 | The Light Bulb | 1 Filament Walk | Wandsworth SW18 4GQ
mail@weave-architects.com | Tel: 0208 877 0277 |

Wichael & Nick Moniatis
PROJECT

No. 30, Heath Street

DRAWING

1:10 Proposed Box Sash
Window Details

Scale: 1:10 @ A3
Date: 01 August 2024
Produced by:

PROJECT NUMBER - DRAWING NUMBER REV.

103/ 03FP