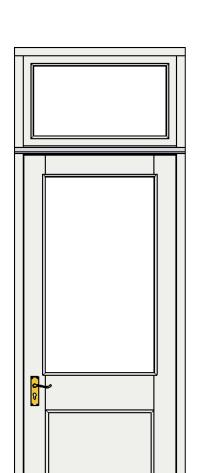
02/07/2024





Colour shown is a representation and not an exact colour match.

Please refer to the actual paint sample with your design consultant for a true representation.

Drawing Scale 1:20

Door Type: Back Door - Back set

Door Width: 803mm

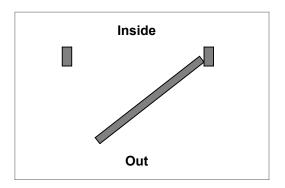
Door Height: 2100mm

Door Thickness: 57mm

Door Timber: Accoya

Weatherboard: Yes

Drop Seal: No



Frame Width: 900mm

Frame Height: 2720mm

Frame Depth: 110mm

Frame Timber: Sapele Painted

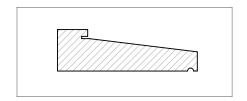
Door Stop Bead: Ovolo Bead

Rain Drip: Yes

Sill Timber: Sapele

Sill Thickness: 45mm

Waterbar: No



02/07/2024



Lead Reference: 01247764

Client Name: Barrett P

Sales Designer: Julian Frazer

	SOLID PANELS		MOULDINGS		
	Exterior	Interior	Exterior	Interior	
Door Row 2	N/A	N/A	Ovolo	Ovolo	
Door Row 1	Flush	Flat	Half Round Bead All Round Panel Moul		
Frame Row 2	N/A	N/A	N/A N/A		
Frame Row 1	N/A	N/A N/A		N/A	

GLASS PANELS			CASEMENTS		
Door	Clear	Double Glazed	N/A		
Sidelight	N/A	N/A	N/A		
Left Fanlight	N/A	N/A	N/A		
Centre Fanlight	Clear	Double Glazed	Opening Out		
Right Fanlight	N/A	N/A	N/A		

FINISHES		
Door Exterior	Pure White - TEK AQT Base 1	
Door Interior	Pure White - TEK AQT Base 1	
Frame Exterior	Pure White - TEK AQT Base 1	
Frame Interior	Pure White - TEK AQT Base 1	
Sill	Dark Sapele	

FITTING			
Survey Required	Yes		
Installation	Yes		
Draught Brush	Yes - White		
Draught Excluder	Yes		
Existing Letter Plate	N/A		

		HARD	WARE	
Era Sash Mortice Lock	Brass	1		
Casement Stay 254mm	Brass	1		
Casement Window Lock	White	1		
Butt Hinge	Brass	5		
Hinge Bolts	Brass	2		
Era Security Bolt	Brass	2		
Thumb Turn for Era Security Bolt	Brass	2		
Lever Handle Scroll Latch Lock	Brass	1		





Lead Reference:01247764Sales Designer:Julian Frazer02/07/2024

Parking is Pay By Phone.

Conservation Area - LDC will manufacture the door to the design agreed and as specified on the order. It is the homeowners responsibility to check with the local authority that the design meets with their approval. Unless the homeowner advises LDC of any changes required prior to the completion of the Drawing for Approval process, the door will be manufactured as per the original design and specification agreed.

SAF - Internal trim work to remain if possible - see images
If it can't be please supply cost for this part to be added.(Grand Ogee plus angled fascia's)

Client Name: Barrett P

CLIENTS SIGNATURE	
NAME IN BLOCK CAPITALS	
DATE	