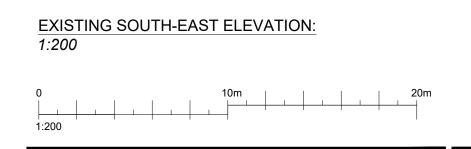
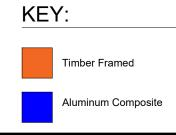
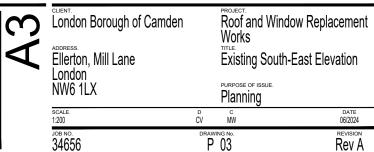
Note: Windows to South East Elevation brickwork are part of window type 'W2'. Please see schedule for full window detail.

Street Level









DATE 06/2024

REVISION Rev A