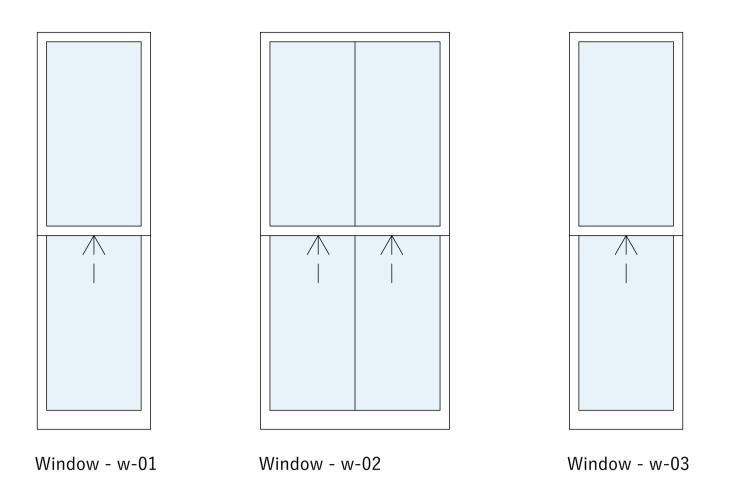
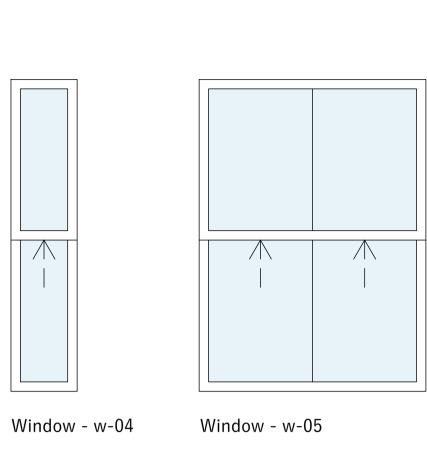
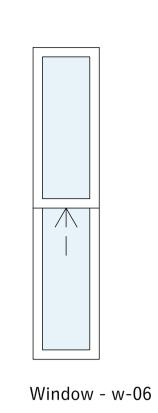
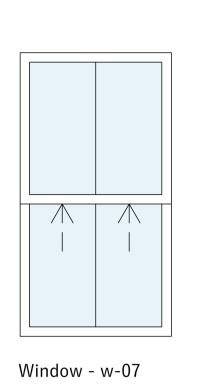
- This drawing is copyright no part of this drawing to be copied unless written consent is given by the practice
- 2. Do not scale from this drawing. All discrepancies to be reported immediately to the project co-ordinator.

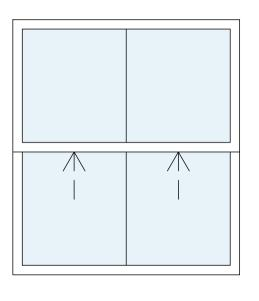
PLANNING

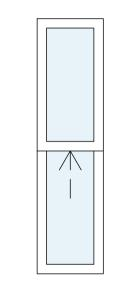


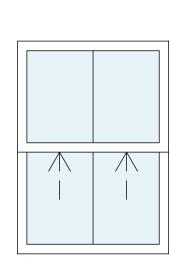








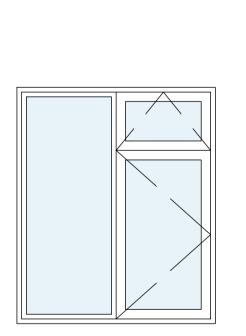





Window - w-09 Window - w-08

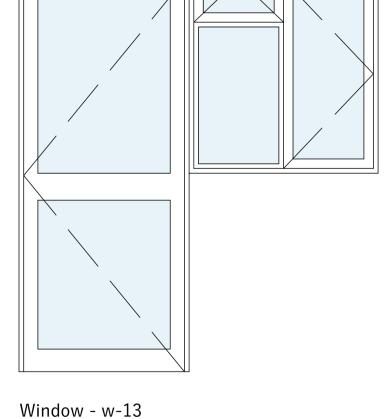
Window - w-10

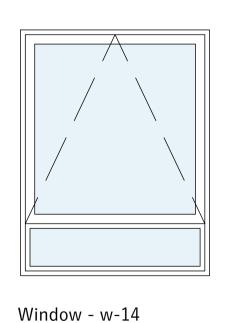
Window - w-11

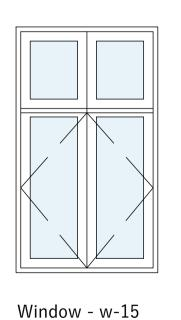


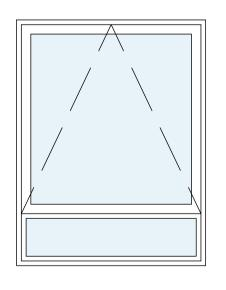
Window - w-12











Window - w-16

Note:

Proposed windows are to be slimline double glazed timber sash windows.

SCALE 1:20 @ A1



N	O.	T	E	S	:

Report all discrepancies, errors and omissions. Do not scale from this drawing.

Verify all dimensions on site before commencing any work or preparing shop drawings.
All materials, components and workmanship are to comply with all the relevant British Standards, Codes of Practice, and appropriate manufacturers recommendations. For all specialist work, see relevant drawings.

This drawing and design are copyright of ARCHWAY BUILDING CONSULTANCY.

IMPORTANT

All drawings are to be read in conjunction with materials and workmanship and finishes schedules. The contractor is to advise on structural stability for works and strength of construction. The contractor is to provide setting out drawings prior to commencement.

All drawings are to be submitted for approval to Archway Building Consultancy.

3 LONDON BRIDGE STREET SE19SG TELEPHONE 07534964166

3RD FLOOR, THE NEWS BUILDING

ARCHWAY BUILDING CONSULTANCY

Email: Enquiries@Archwaybc.co.uk

Project	
20 AERIAL	ROAD
LONDON	
NW6 2DY	

drawn	N.T.	rev	
date	18.03.24	scale	1:20 @ A1
PRO	POSED WINI	OOW	SCHEDULE

Rev. Date Description

0437	18	102