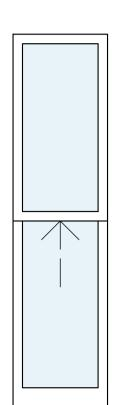
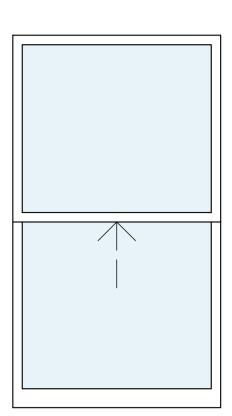
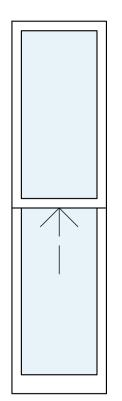
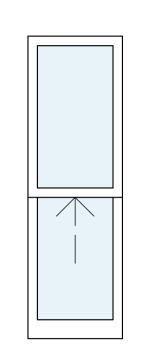
Note:

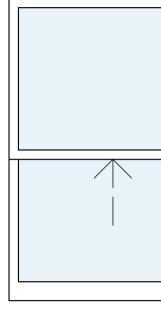
Proposed windows are to be slimline double glazed timber sash windows.











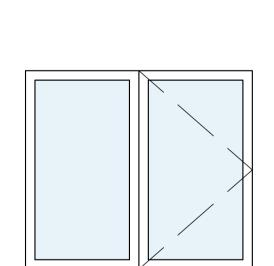
Window - w-01

Window - w-02

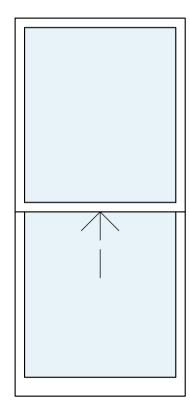
Window - w-03

Window - w-04

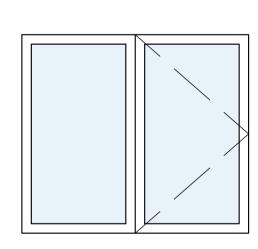
Window - w-05

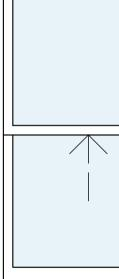


Window - w-11



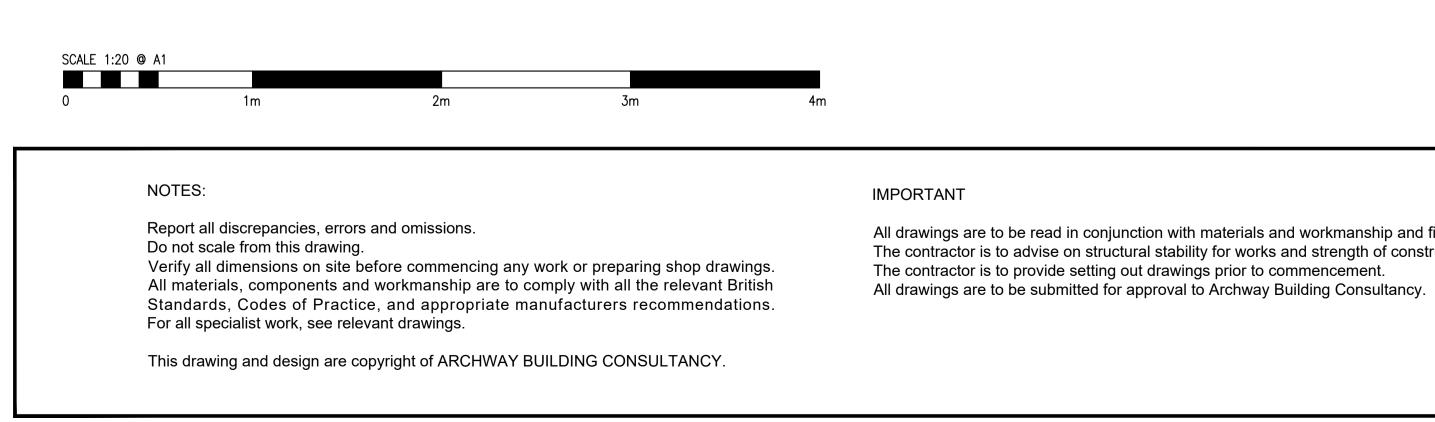
Window - w-12



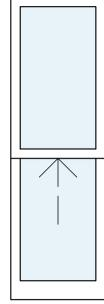


Window - w-13

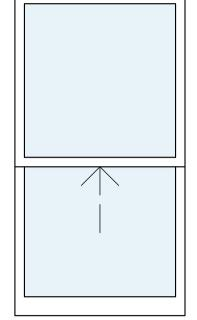
Window - w-14



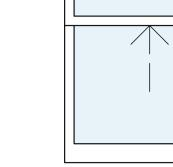




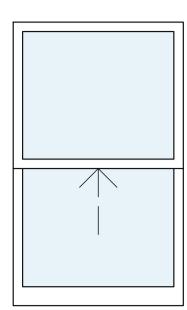
Window - w-06



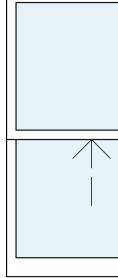
Window - w-07





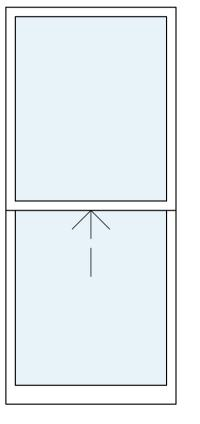


Window - w-09

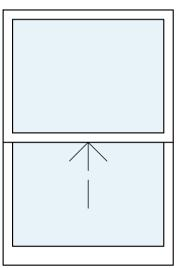


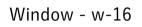
Window - w-10

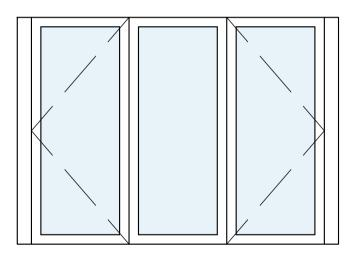




Window - w-15







Window - w-17

All drawings are to be read in conjunction with materials and workmanship and finishes schedules. The contractor is to advise on structural stability for works and strength of construction.

ARCHWAY BUILDING CONSULTANCY

3RD FLOOR, THE NEWS BUILDING 3 LONDON BRIDGE STREET SE19SG

> TELEPHONE 07534964166 Email : Enquiries@Archwaybc.co.uk


Project 28 GASCON LONDON NW6 4NA

	drawn N.T.	rev	
	^{date} 19.03.24	scale 1:20	@ A1
IY AVENUE PROPOSED WINDOW SCHEE		DULE	
	0437	21	102

Rev. Date Description

Name

Window - w-18



PLANNING

 This drawing is copyright no part of this drawing to be copied unless written consent is given by the practice

2. Do not scale from this drawing. All discrepancies to be reported immediately to the project co-ordinator.

