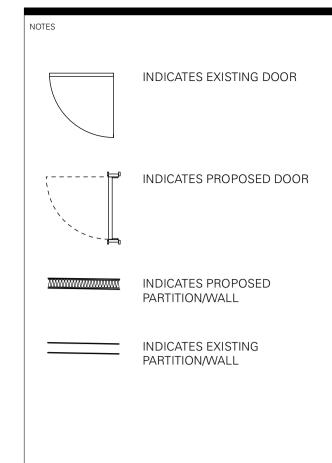
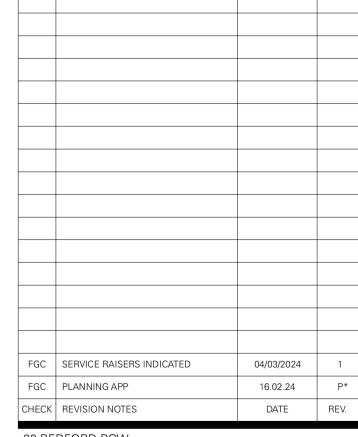


© Do not scale working dimensions from this drawing. Read drawings in conjunction with all relevant consultant drawings and specifications. In case of incongruencies between information - consult the architect for final decision. Deviations from these drawings shall not be made without first consulting the architect.






32 BEDFORD ROW, LONDON, WC1R 4HE

2nd FLOOR PLAN AS PROPOSED

PLANNING DRAWING STATUS

398 1:50 @ A1 P403 P1
JOB NO. SCALE (AS SHOWN) DRAWING NO. REV



Thomas Croft Architects Studio 117 Great Western Studios 65 Alfred Road London, W2 5EU United Kingdom +44 (0)20 8962 0066 email@thomascroft.com www.thomascroft.com#