



TELEPHONE +44 (0) 207 729 4140 **EMAIL**

3 Durham Teesdale Street studio@dk-cm.com London, E2 6QF

ADDRESS

WEBSITE www.dk-cm.com CLIENT Transport for London

DRAWINGTITLE Access Strategy

DRAWING NUMBER

CREATION DATE 2108-S4-Access-T0 31.10.2022

EP / CM SCALE

1:200@A1 1:400@A3 STATUS Stage 4

are not exhaustive.

NOT FOR CONSTRUCTION 1. All co-ordinates, levels, dimensions to be confirmed on site by the Contractor and discrepancies reported to the architect immediately. 2. This drawing is to be read in conjunction with all Architects' & Engineers' drawings, details and specification.

Contractor's engineers. 4. Do not scale from these drawings, including in DWG format. Use figured dimensions only. All dimensions in mm, excluding finishes. 5. Definition of legal title and boundaries is outside of the architects scope, locations on site to be to be reviewed and confirmed by client. 6. For site information and dimensions please refer to commissioned measured survey. Coordinates based on OS National Grid. 7. Shop / fabrication drawings to be shared for all specialist elements.

8. Where provided, references are intended to support navigation and

3. All structural and below ground elements are to be designed by the

requirements for the visual appearance, performance criteria, and general principles for integrating the detailed design of the installation into the total building and are for the Sub-contractor's guidance only. These drawings are to be used as a basis for design development and are not to be seen as final representations of the Design Team's requirements. Sub-contractors' shop drawings to be submitted for approval prior to fabrication.

This drawing shows the Employer's

—— Project site boundary Wheelchair accessible WC

Manifestations to glazing required

front of each entrance.

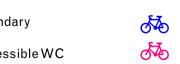
Min. 1500 x 1500mm level landing in

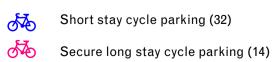
Areas with landlord access only.

Access controls

Power assisted door

Removeable bollard

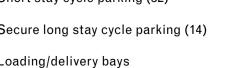


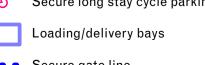


confirm access requirements)

UKPN 24 hour access zone to below

ground cables (UKPN to confirm access





• • • Secure gate line Stepped access

requirements)

accompanying strategy statement. To be read in conjunction with fire engineer's fire strategy report. UKPN Substation enclosure (UKPN to

To be read in conjunction with

existing condition of each arch and external space. 2. As per the Preliminary UXO Risk Assessment, prior to or in lieu of a Detailed Assessment, it is recommended that appropriate UXO Risk Mitigation Measures are provided for instrusive works proposed. 3. All works within proximity to the historic structures are to implement relevant measures to protect historic fabric. 4. Works within proximity to TfL / NR structures and

the approval processes / protections required,

contractor to highlight in CPP and submit RAMS.

