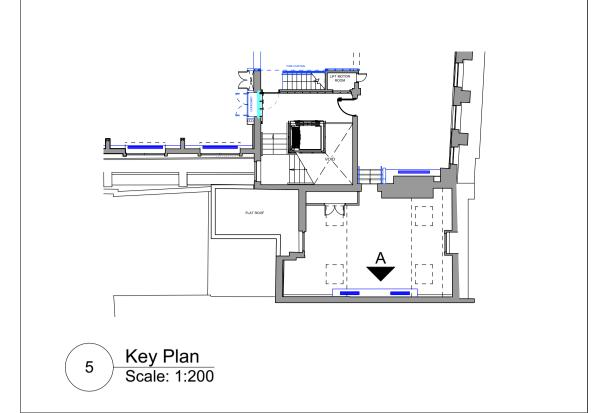
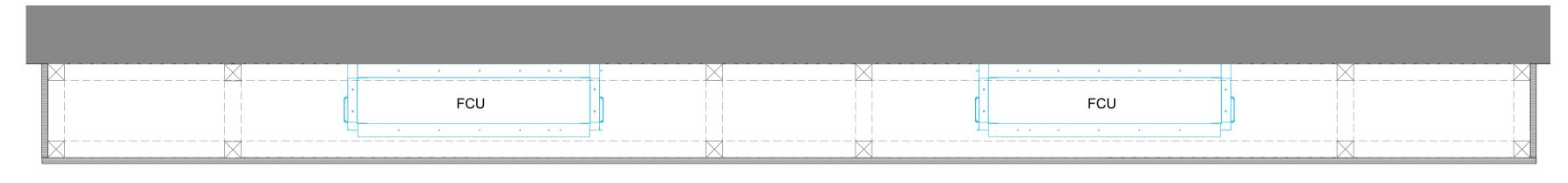
PLANNING

Note: All timber to be lacquered finish. Colour: TBC

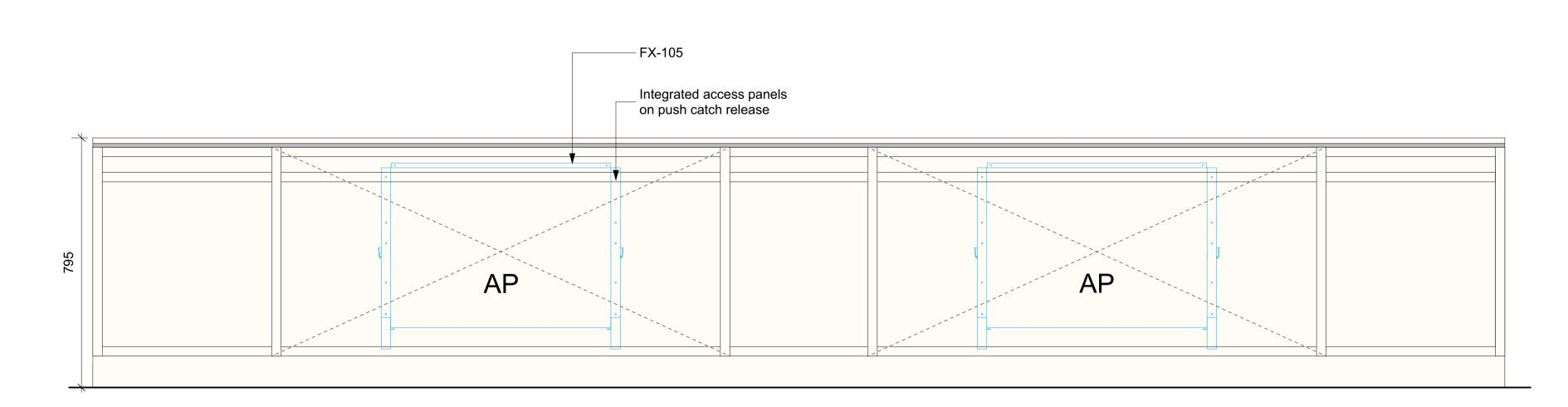
Notes FX-105.Spec Code: K13/110 FCU Casing



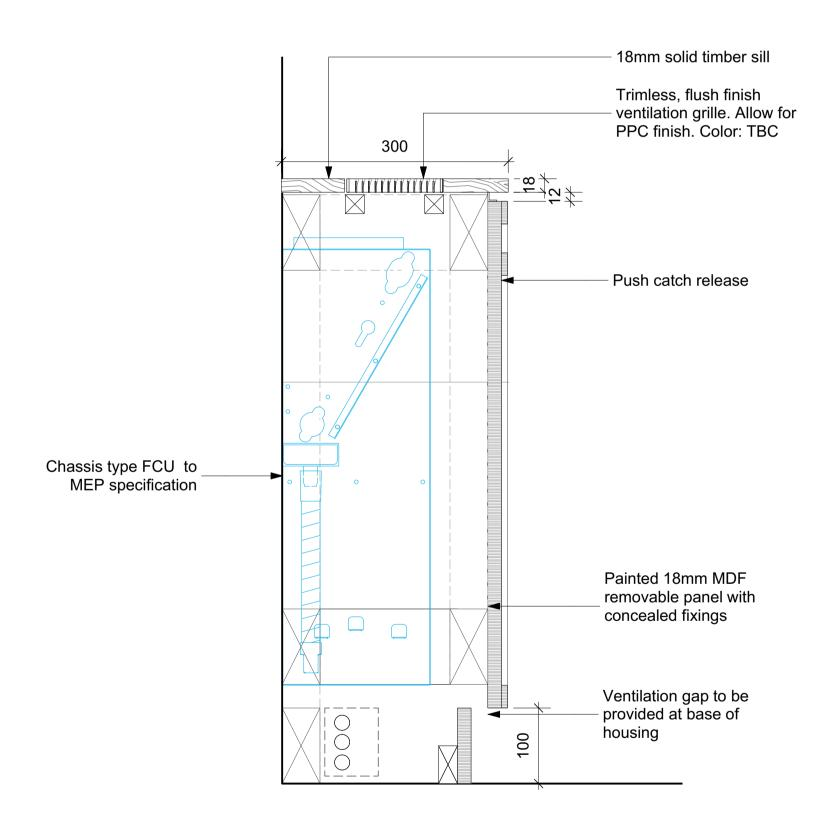




2 Third Floor Fan Coil Casing Plan Scale: 1:10



Third Floor Fan coil Casing Front Elevation
Scale: 1:10



4 Proposed Section
Scale: 1:5

halebrown architects

All dimensions to be checked on site prior to commencement of any works, and/or preparation of any shop drawings.	
Sizes of and dimensions to any structural or services elements are indicative only. See structural and service engineers drawings for actual sizes / dimensions.	
This drawing to be read in conjunction with all other Architect's drawings, specifications and other Consultants' information.	L
All proprietary systems shown on this drawing are to be installed strictly in accordance with the Manufacturers/Suppliers recommended details.	
Any discrepancies between information shown on this drawing and any other contract information or	
manufacturers/suppliers recommendations is to be brought to the attention of the Architect.	Г

Revision Date	Amendment	Date	Project	Job Ref.	
PL1 30/11/2023	Issued for Planning	March 2023	31 Great Queen Street	433	
		Scale Drawn Check Title			
		1:200@A3 AP	MH 32 Third Floor FCU		
		Status	Client Ref Drwg. no.	Rev.	
		PLANNING	MCF 433(ID)404	PL1	
		Hale Brown Architects	rown Architects Ltd. Unit 1.04, Edinburgh House, 170 Kennington Lane, London, SE11 5DP		
		T : 020 3735 7442	E: mail@halebrown.com W: www.hale	orown.com	