

3 River Reach, Gartons Way, Battersea London SW11 3SX Tel (0208) 288 8950 Fax (0871) 918 2798 www.extensionarchitecture.co.uk

| CLIENT | | NOTES | | | SCALE | DATE |
|---------|----------------------------------|---------|-------------|------|---------------|------------|
| | Shlomo Amor | | | | 1:100 | 15/08/2023 |
| PROJECT | | VERSION | DESCRIPTION | DATE | DRAWN | VERSION |
| | 20 Fittighns Ave Landon NW2 END | | | | HD | |
| | 30 Fitzjohns Ave, London NW3 5NB | | | | IID | |
| TITLE | | | | | SHEET REF. NO | |
| | Eviating 9 Dyamasad Doof Dlan | | | | 4000 DL 00 | |
| | Existing & Proposed Roof Plan | | | | 10DC -PL -02 | |



EXISTING FRONT ELEVATION PROPOSED FRONT ELEVATION



3 River Reach, Gartons Way, Battersea London SW11 3SX Tel (0208) 288 8950 Fax (0871) 918 2798 www.extensionarchitecture.co.uk This drawing is prepared solely for design and planning submission purposes. It is not intended or suitable for either building regulations or construction purposes and should not be used for such. All dimension shall be check and confirmed with site rep. and any discrepancies between the drawings and site shall be reported to PM. This drawing to be read in conjunction with engineers specification and details. For construction information please refer to all drawings and specification of works.

For any structural steelworks details please refer to structural engineer's drawings & calculations.

| | | | @A3 | 1m | | | 10m |
|------------------------|---------------|---------|-------------|----|------|---------------|------------|
| Shlomo Amor | | NOTES | | | | SCALE 1.100 | DATE |
| | | | | | | 1:100 | 15/08/2023 |
| PROJECT | | VERSION | DESCRIPTION | | DATE | DRAWN | VERSION |
| 30 Fitzjohns Ave, Lond | on NW3 5NB | | | | | HD | |
| TITLE | | | | | | SHEET REF. NO | ' |
| Existing & Proposed Fr | ont Elevation | | | | | 10DC -PL -03 | |



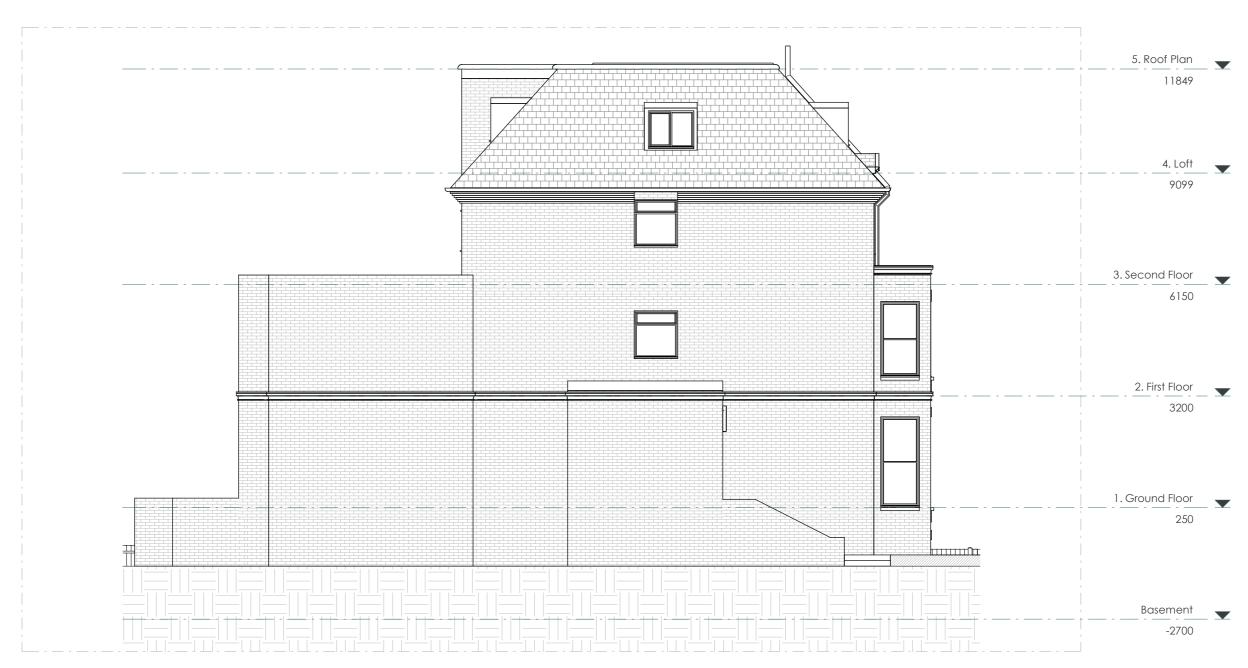
EXISTING REAR ELEVATION PROPOSED REAR ELEVATION



This drawing is prepared solely for design and planning submission purposes. It is not intended or suitable for either building regulations or construction purposes and should not be used for such. All dimension shall be check and confirmed with site rep. and any discrepancies between the drawings and site shall be reported to PM. This drawing to be read in conjunction with engineers specification and details. For construction information please refer to all drawings and specification of works.

For any structural steelworks details please refer to structural engineer's drawings & calculations.

| | | Scale 1:100 | | | | |
|------------------------------------|---------|-------------|----|------|---------------|------------|
| | | @A3 | 1m | | | 10m |
| CLIENT | NOTES | | | | SCALE | DATE |
| Shlomo Amor | | | | | 1:100 | 15/08/2023 |
| PROJECT | VERSION | DESCRIPTION | | DATE | DRAWN | VERSION |
| 30 Fitzjohns Ave, London NW3 5NB | | | | | HD | |
| TITLE | | | | | SHEET REF. NO | · |
| Existing & Proposed Rear Elevation | | | | | 10DC -PL -04 | |



EXISTING LEFT ELEVATION



3 River Reach, Gartons Way, Battersea London SW11 3SX Tel (0208) 288 8950 Fax (0871) 918 2798 www.extensionarchitecture.co.uk This drawing is prepared solely for design and planning submission purposes. It is not intended or suitable for either building regulations or construction purposes and should not be used for such. All dimension shall be check and confirmed with site rep. and any discrepancies between the drawings and site shall be reported to PM. This drawing to be read in conjunction with engineers specification and details. For construction information please refer to all drawings and specification of works.

For any structural steelworks details please refer to structural engineer's drawings & calculations.

| | | | @A3 | 1m | | | 10m |
|--------|----------------------------------|---------|-------------|----|------|---------------|------------|
| CLIENT | | NOTES | | | | SCALE | DATE |
| | Shlomo Amor | | | | | 1:100 | 15/08/2023 |
| PROJEC | Т | VERSION | DESCRIPTION | | DATE | DRAWN | VERSION |
| | 30 Fitzjohns Ave, London NW3 5NB | | | | | HD | |
| TITLE | | | | | | SHEET REF. NO | |
| | Existing Left Elevation | | | | | 10DC -PL -05 | |



PROPOSED LEFT ELEVATION



This drawing is prepared solely for design and planning submission purposes. It is not intended or suitable for either building regulations or construction purposes and should not be used for such. All dimension shall be check and confirmed with site rep. and any discrepancies between the drawings and site shall be reported to PM. This drawing to be read in conjunction with engineers specification and details. For construction information please refer to all drawings and specification of works.

For any structural steelworks details please refer to structural engineer's drawings & calculations.

| | | Scale 1:100 | | | | |
|----------------------------------|---------|-------------|----|------|---------------|------------|
| | | @A3 | 1m | | | 10m |
| CLIENT | NOTES | | | | SCALE | DATE |
| Shlomo Amor | | | | | 1:100 | 15/08/2023 |
| PROJECT | VERSION | DESCRIPTION | | DATE | DRAWN | VERSION |
| 30 Fitzjohns Ave, London NW3 5NB | | | | | HD | |
| TITLE | | | | | SHEET REF. NO | |
| Proposed Left Elevation | | | | | 10DC -PL -06 | |



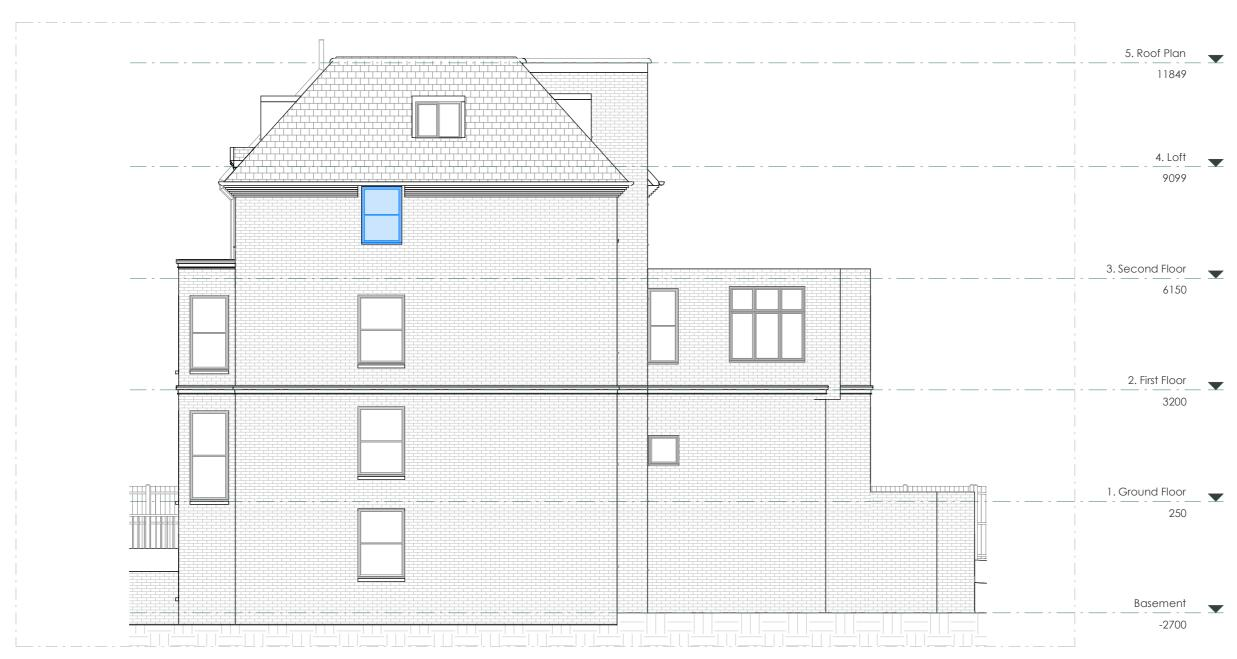
EXISTING RIGHT ELEVATION



3 River Reach, Gartons Way, Battersea London SW11 3SX Tel (0208) 288 8950 Fax (0871) 918 2798 www.extensionarchitecture.co.uk This drawing is prepared solely for design and planning submission purposes. It is not intended or suitable for either building regulations or construction purposes and should not be used for such. All dimension shall be check and confirmed with site rep. and any discrepancies between the drawings and site shall be reported to PM. This drawing to be read in conjunction with engineers specification and details. For construction information please refer to all drawings and specification of works.

For any structural steelworks details please refer to structural engineer's drawings & calculations.

| | | | @A3 | 1m | | | 10m |
|--------|----------------------------------|---------|-------------|----|------|---------------|------------|
| CLIENT | Shlomo Amor | NOTES | | | | SCALE | DATE |
| | Sillottio Attior | | | | | 1:100 | 15/08/2023 |
| PROJEC | | VERSION | DESCRIPTION | | DATE | DRAWN | VERSION |
| | 30 Fitzjohns Ave, London NW3 5NB | | | | | HD | |
| TITLE | | | | | | SHEET REF. NO | |
| | Existing Right Elevation | | | | | 10DC -PL -07 | |



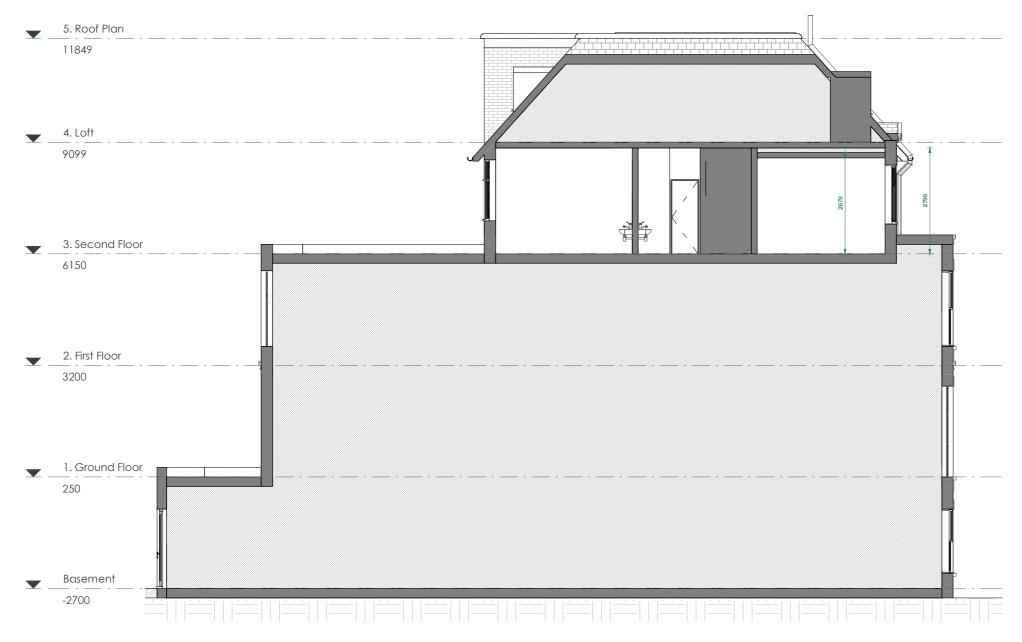
PROPOSED RIGHT ELEVATION



3 River Reach, Gartons Way, Battersea London SW11 3SX Tel (0208) 288 8950 Fax (0871) 918 2798 www.extensionarchitecture.co.uk This drawing is prepared solely for design and planning submission purposes. It is not intended or suitable for either building regulations or construction purposes and should not be used for such. All dimension shall be check and confirmed with site rep. and any discrepancies between the drawings and site shall be reported to PM. This drawing to be read in conjunction with engineers specification and details. For construction information please refer to all drawings and specification of works.

For any structural steelworks details please refer to structural engineer's drawings & calculations.

| | | | @A3 | 1m | | | 10m |
|--------|----------------------------------|---------|-------------|----|------|---------------|------------|
| CLIENT | | NOTES | | | | SCALE | DATE |
| | Shlomo Amor | | | | | 1:100 | 15/08/2023 |
| PROJEC | Т | VERSION | DESCRIPTION | | DATE | DRAWN | VERSION |
| | 30 Fitzjohns Ave, London NW3 5NB | | | | | HD | |
| TITLE | | | | | | SHEET REF. NO | |
| | Proposed Right Elevation | | | | | 10DC -PL -08 | |



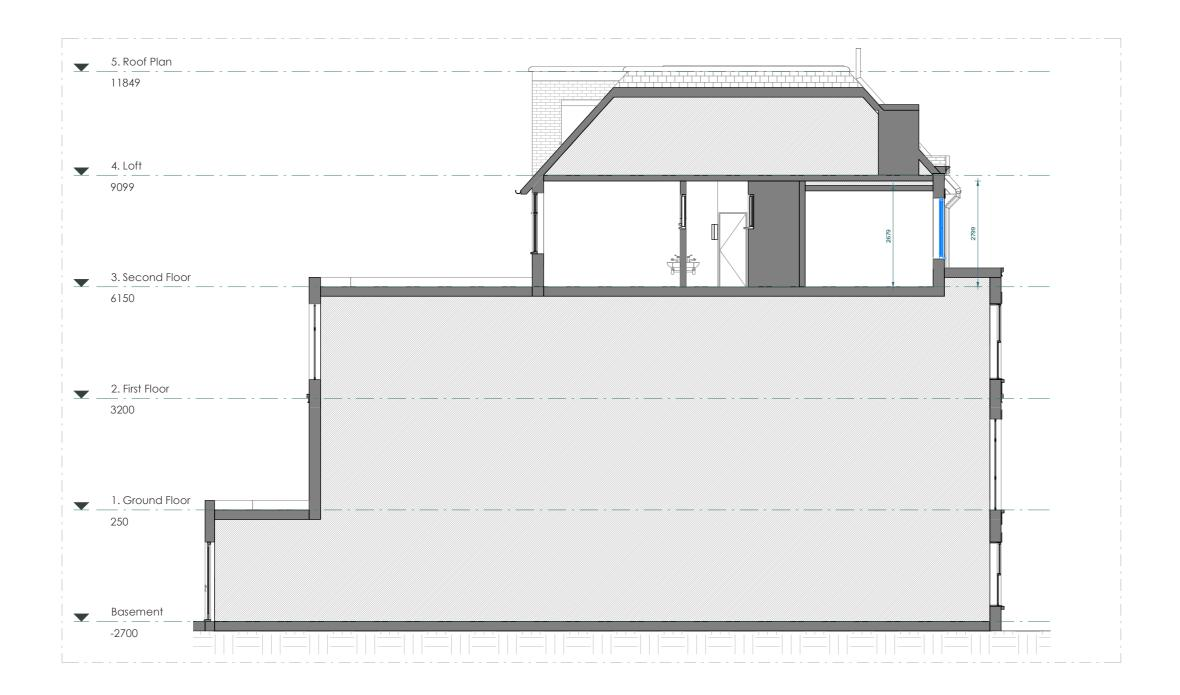
EXISTING SECTION A - A



3 River Reach, Gartons Way, Battersea London SW11 3SX Tel (0208) 288 8950 Fax (0871) 918 2798 www.extensionarchitecture.co.uk This drawing is prepared solely for design and planning submission purposes. It is not intended or suitable for either building regulations or construction purposes and should not be used for such. All dimension shall be check and confirmed with site rep. and any discrepancies between the drawings and site shall be reported to PM. This drawing to be read in conjunction with engineers specification and details. For construction information please refer to all drawings and specification of works.

For any structural steelworks details please refer to structural engineer's drawings & calculations.

| | | @A3 | 1m | | | 10m |
|----------------------------------|---------|-------------|----|------|---------------|------------|
| CLIENT Chlama Amazz | NOTES | | | | SCALE | DATE |
| Shlomo Amor | | | | | 1:100 | 15/08/2023 |
| PROJECT | VERSION | DESCRIPTION | | DATE | DRAWN | VERSION |
| 30 Fitzjohns Ave, London NW3 5NB | | | | | HD | |
| TITLE | | | | | SHEET REF. NO | |
| Existing Section A-A | | | | | 10DC -PL -09 | |



PROPOSED SECTION A - A



This drawing is prepared solely for design and planning submission purposes. It is not intended or suitable for either building regulations or construction purposes and should not be used for such. All dimension shall be check and confirmed with site rep. and any discrepancies between the drawings and site shall be reported to PM. This drawing to be read in conjunction with engineers specification and details. For construction information please refer to all drawings and specification of works.

For any structural steelworks details please refer to structural engineer's drawings & calculations.

| | | @A3 | 4 | | | 40 |
|----------------------------------|---------|-------------|----|------|---------------|------------|
| | | | 1m | | | 10m |
| CLIENT | NOTES | | | | SCALE | DATE |
| Shlomo Amor | | | | | 1:100 | 15/08/2023 |
| PROJECT | VERSION | DESCRIPTION | | DATE | DRAWN | VERSION |
| 30 Fitzjohns Ave, London NW3 5NB | | | | | HD | |
| TITLE | | | | | SHEET REF. NO | |
| Proposed Section A-A | | | | | 10DC -PL -12 | |