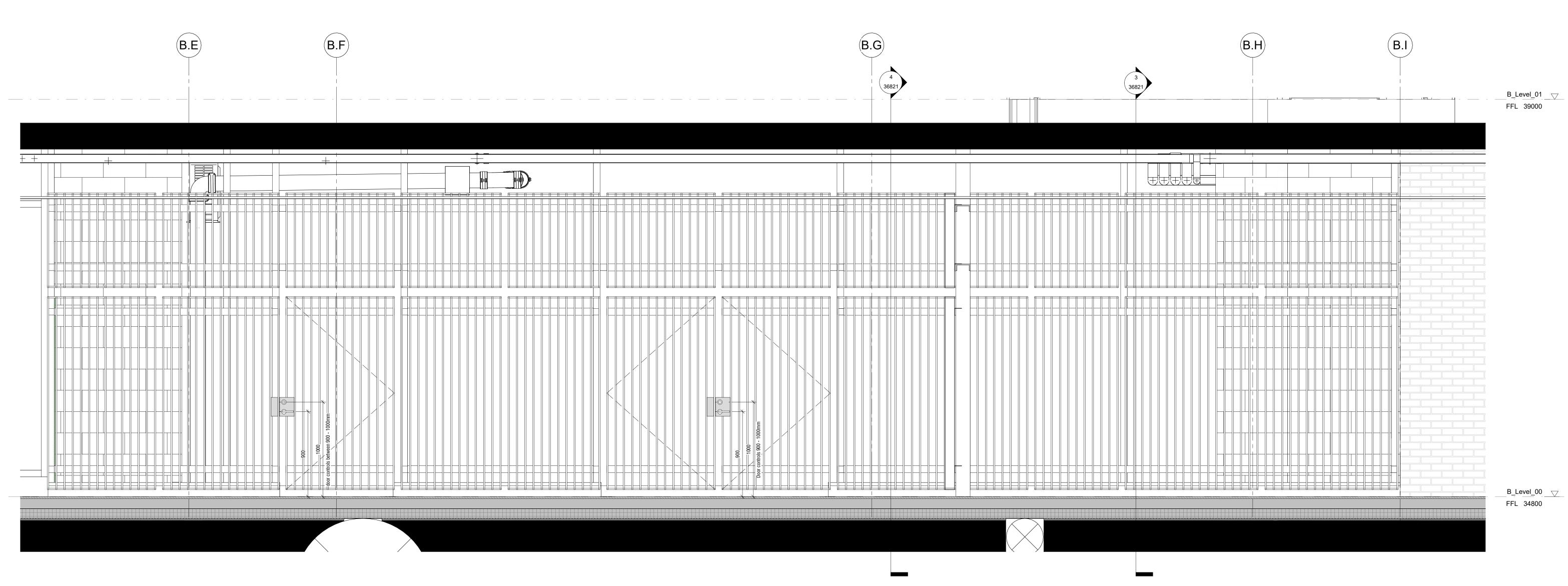
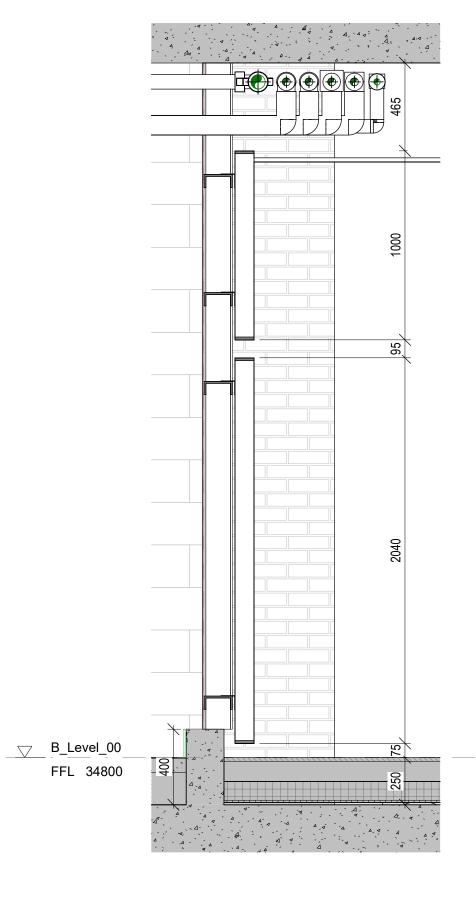


2 MWB2 - Plan

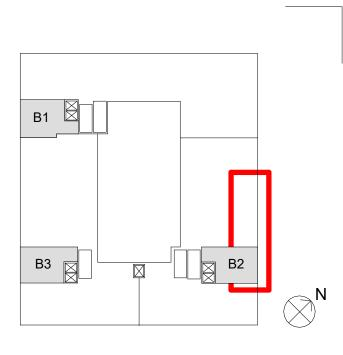


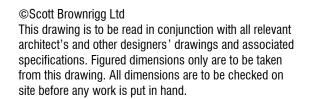
1 MWB2 - Elevation

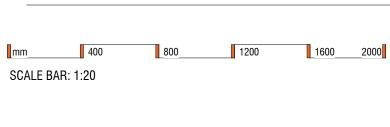
4 MWB2 - Section1

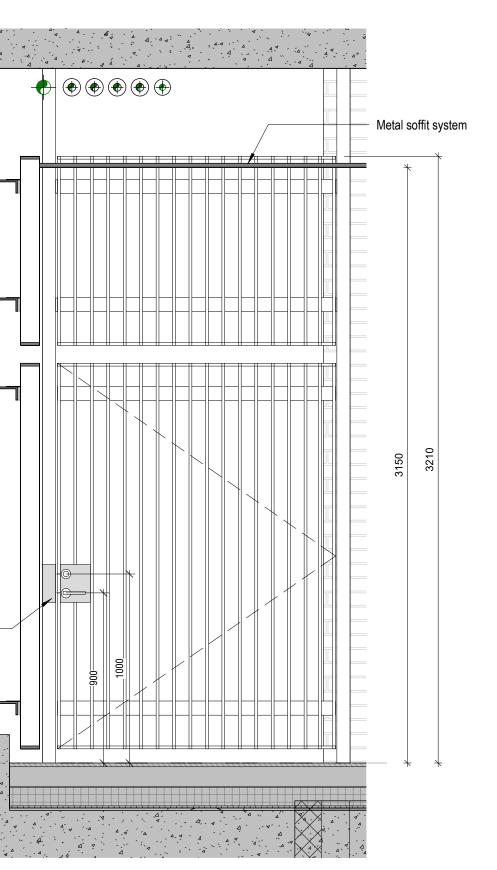


3 MWB2 - Section









DF	AWING SERIES
Se	ries 00 - Accommodation Schedules
Se	ries 00 - NBS Specification
Se	ries 02 - Conveyance Plans
	ries 03 - GA Plans, GA Setting out Plans & Marketing Plans
	ries 04 - GA Sections
	ries 05 - GA Elevations
	ries 06 - Stage 2 Drawings
	ries 07 - Bay Studies
	ries 09 - 3D Views
	ries 16 - Substructure
	ries 20 - Superstructure ries 21 - External Wall Types & Details
	ries 22 - Internal Wall Types & Details
	ries 24 - Staircases & Lifts
	ries 27 - Roof Types & Details
	ries 31 - Window & Doors Types, Details & Schedules
	ries 35 - Reflected Ceiling Plans
	ries 35 - Floor Types & Details
	ries 36 - Balconies & External Metalwork
Se	ries 40 - Internal Finishes
	ries 43 - Floor Finishes
	ries 60 - Electrical Plans
	ries 67 - Fire Strategy Plans
	ries 70 - Flat Type Layouts
	ries 71 - Signage Plans
	ries 73 - Kitchen Layouts & Schedules ries 74 - Bathroom Layouts & Schedules
	ries 79 - Residents Facilities
	ries 82 - Commercial Units
	ries 83 - Offices
	ries 84 - Area Plans
_	ENERAL NOTES
G	ENERAL NUTES
	TRUCTURAL - For design, detailing and setting out of structural
е	ements refer to Structural Engineers drawings.
0	FD///OFC For design detailing 9 actions and of consists including
	ERVICES - For design, detailing & setting out of services, including
	VP's, Gas, Water, Electrics & Telecoms etc refer to M&E Engineers and tructural Engineers drawings.
3	นนงณาณ เปายุทางชาว นาสพากษุง.
А	Il information on this drawing must be read in conjuction with relevant
	eries and specifications.

Note; All steel sizes are indicative and subject to specialist design

Refer to; 03 Series Cladding plans for scoping extent, 35 Series SW soffit plans (insulation & metalwork), 36 Series for metalwork details &

DDU / TFS NBS specification for metalwork elements

C01 Revision Description

Updated Metalwork Issue Construction Issue

05.09.23 CS JR 30.06.23 CS ACS Drawn Checked design delivery

unit

77 Endell Street London WC2H 9DZ T +44 (0)20 7240 7766 W designdeliveryunit.com

Client's Name
St George North London Limited



Job Title Camden Goods Yard

Drawing Title
Building B Metalwork Core B2

Scale As indicated @A0 Practice Project No. 20226

CGYBO-DDU-BO-ZZ-DR-A-36821

Practice Project No. Originator Volume Level Type Role Number

CONSTRUCTION © Design Delivery Unit Ltd retain copyright of this drawing. It may not be copied, altered or reproduced in any way without their written authority.

Description

C02

Autodesk Docs://20226 Camden Goods Yard/CGYB0-DDU-B0-ZZ-M3-A-00001.rvt