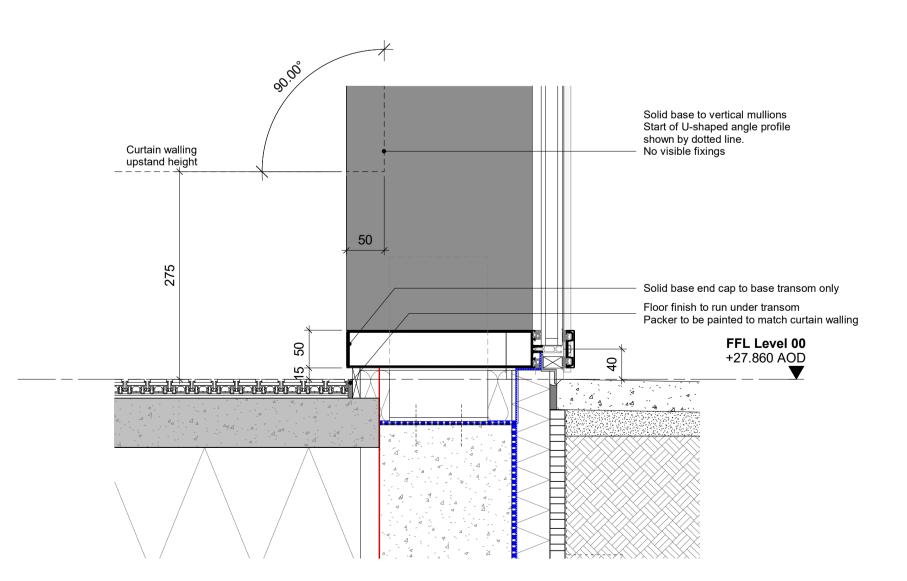
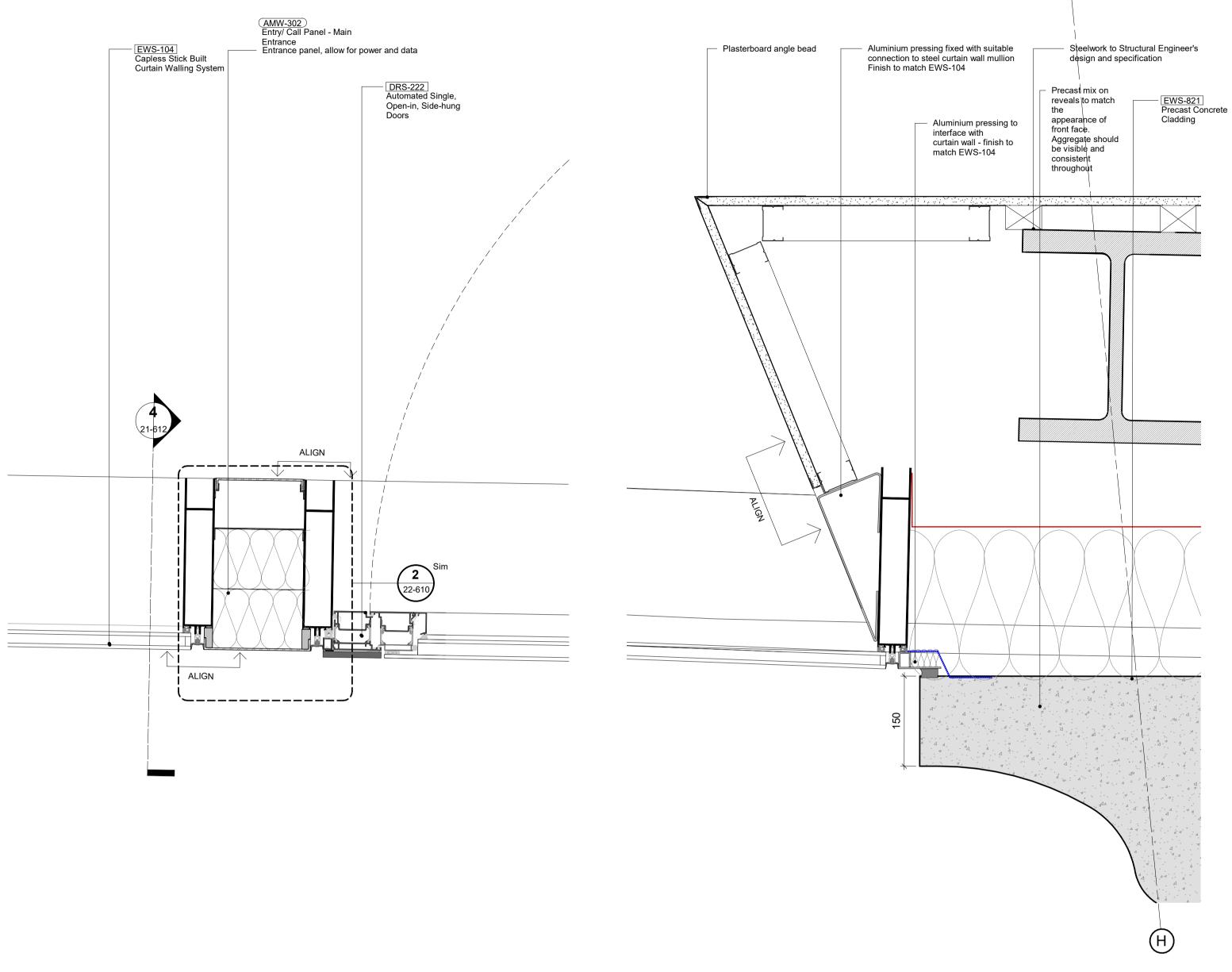
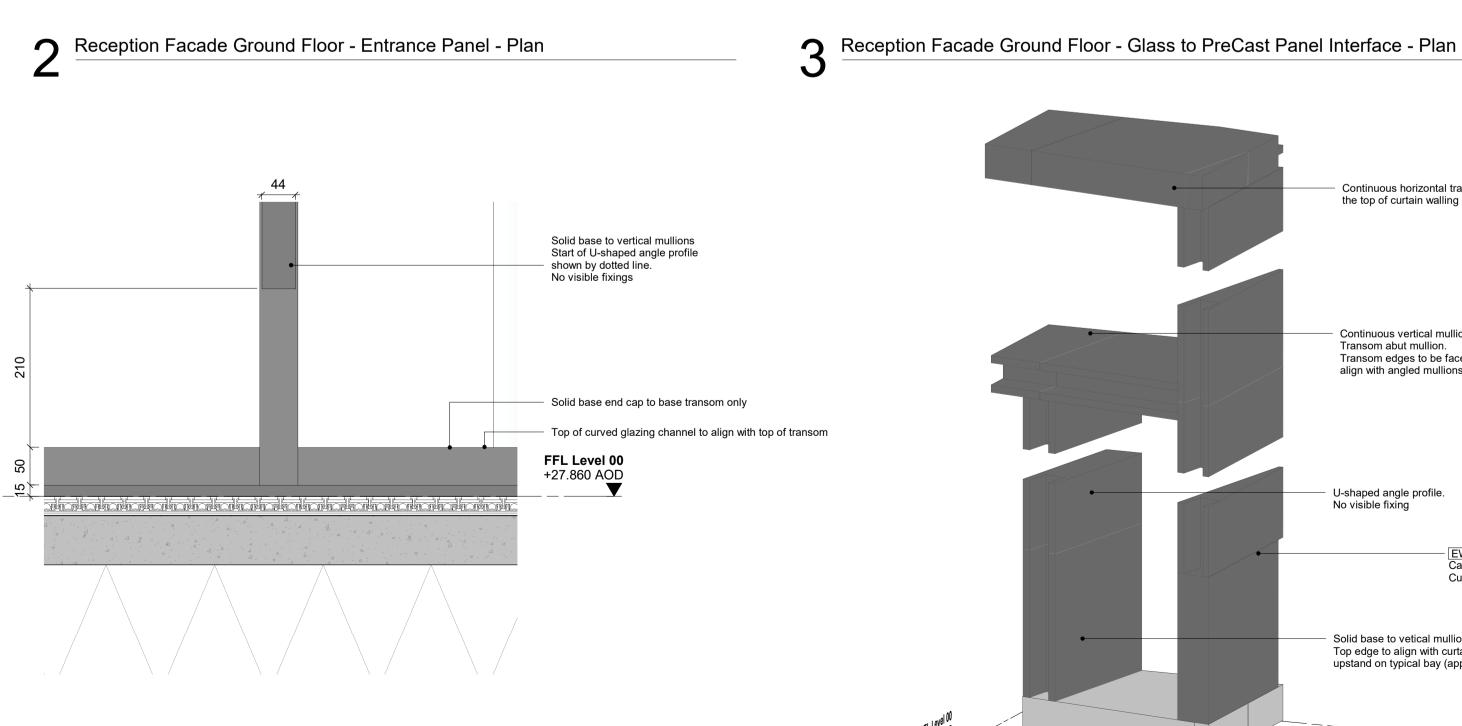


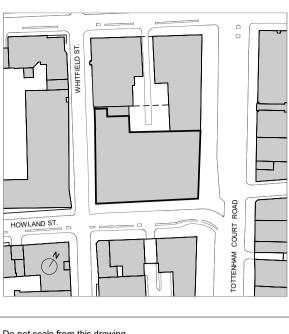
Reception Facade Ground Floor - Revolving Door to Glass Panel Interface - Plan







6



Do not scale from this drawing.

Check drawing on receipt and immediately report any discrepancies to the Architect.

Verify all dimensions and levels on site prior to construction.

The contents of this drawing are Piercy&Company copyright and shall not be re-used without their written permission.

Notes

Key Plan

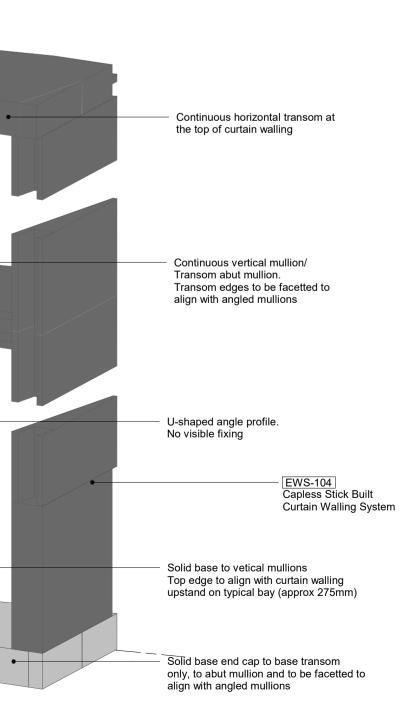
SPECIFICATION TAGS

xxx-xxx Refer to FMDC Specification xxx-xxx Refer to P&Co Specification

Refer to FMDC Specification for Precast, Curtain Walling and Window & Doors performance specification For all facade pressings, sealant, flashings, associated elements etc, refer to FMDC specifications and the systeme descriptions/relevant clauses for the external wall type. Refer to signage consultants information for external signage design intent Refer to 21-100 - 21-104 scoping set for Facade Types Refer to 04 series for CW Scoping Types Refer to 22-100 for opening vent and Door Types Refer to Door, Ironmongery and operation schedule for further information. External door operation and power/automation requirement under review. Sub contractor input required. All door hardware is indicative pending input - manufacturer to advise on shoot bolt suitability

Waterproofing

Vapour Barrier



	Planning Issue - Discharge of conditions Stage 4 - Employer's Requirements Issue	KC TM
	Stage 4 - Employer's Requirements issue Stage 4 - Issue for Tender	ТМ
Rev Date	Description	Issued

Piercy&Company

Piercy&Company 39 Plender Street London NW1 0DT

T +44(0)20 74249611 info@piercyandco.com www.piercyandco.com

Client

DERWENT LONDON

Project

THE NETWORK BUILDING 95-100 Tottenham Court Rd.

Drawing Title Ground Floor Entrance

Drawing Status PLANNING	Drawing: BF	Revision P03
Date: 09.10.23	Scale @ A1 1:5	Scale @ A3 1:10
Drawing No.		

13538-PCO-XX-XX-DR-A-**21-612**