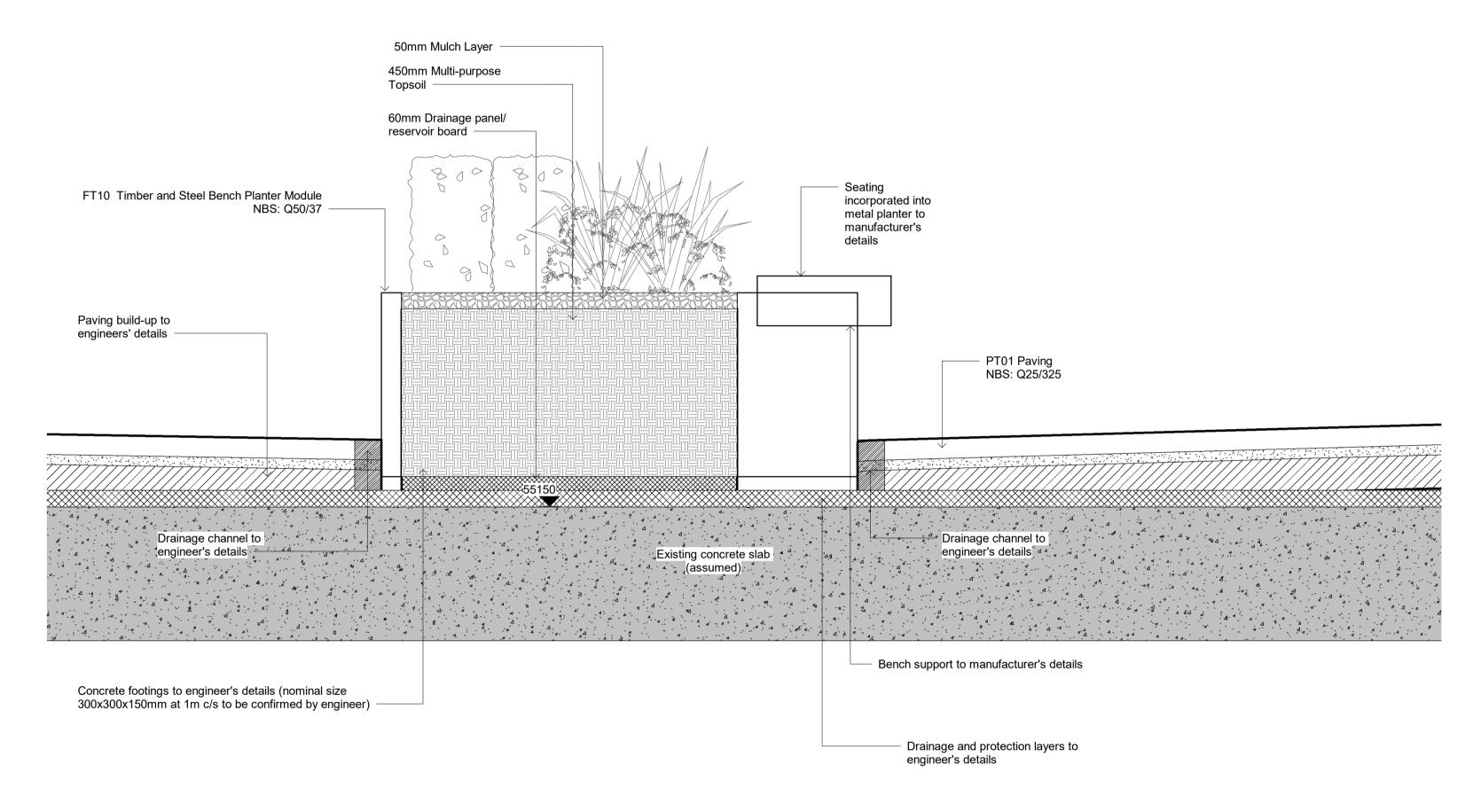
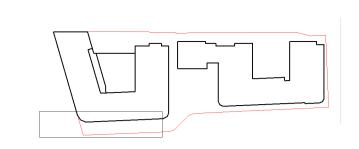


∖ Potteries Path Planter Detail Plan

Scale 1 : 100



Typical section through potteries path planter (1 of 2) Scale 1:10

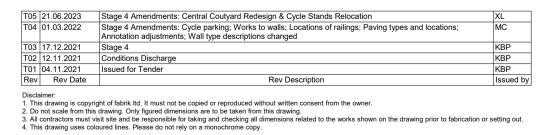


Design Intent Notes

- FT10 Timber and Steel Planter Module
- a. Powder-coated steel planters to bespoke size.
- Soil and Mulch

 a. 50mm depth mulch layer to be provided. Mulch level to be 25mm below top of planter wall. Mulch material to be approved by fire consultant.
 - Soil depth and mulch depths indicated are final depths after settlement. Contractor to make allowances for additional depth at construction
- <u>Timber Top Seat</u>
 a. Seat to be part of integrated Streetlife system.

Potteries Path Note: Landscaping detail shown on Potteries Path subject to the conclusion of land ownership discussions



fab	K	First Floor	landscape architects First Floor 4-8 Emerson Street London SE1 9DU T: 0207 620 1453 E: london@fabrikuk.com W: www.fabrikuk.com					
Project West End	Lane		Client Astir					
Potteries	Path Pla	anter Details	S					
Purpose of Issue Issued for Stage 4			Drawn By MC	Checked By PDC	Drawn Scale Varies	Э	Date of First Issu Nov 21	
Project Number	Role	Originator	File Type	Series	Level	Number	Revision	
0001	1	FAB	DRG	XX	00	8105	T05	