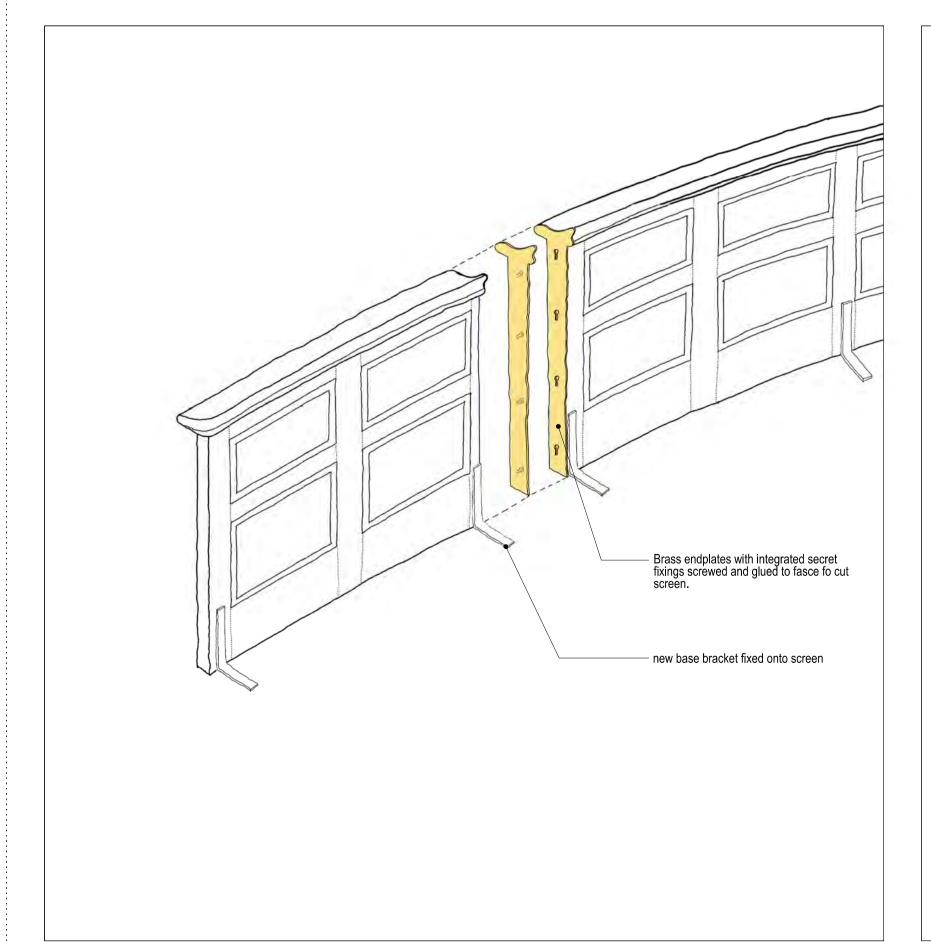
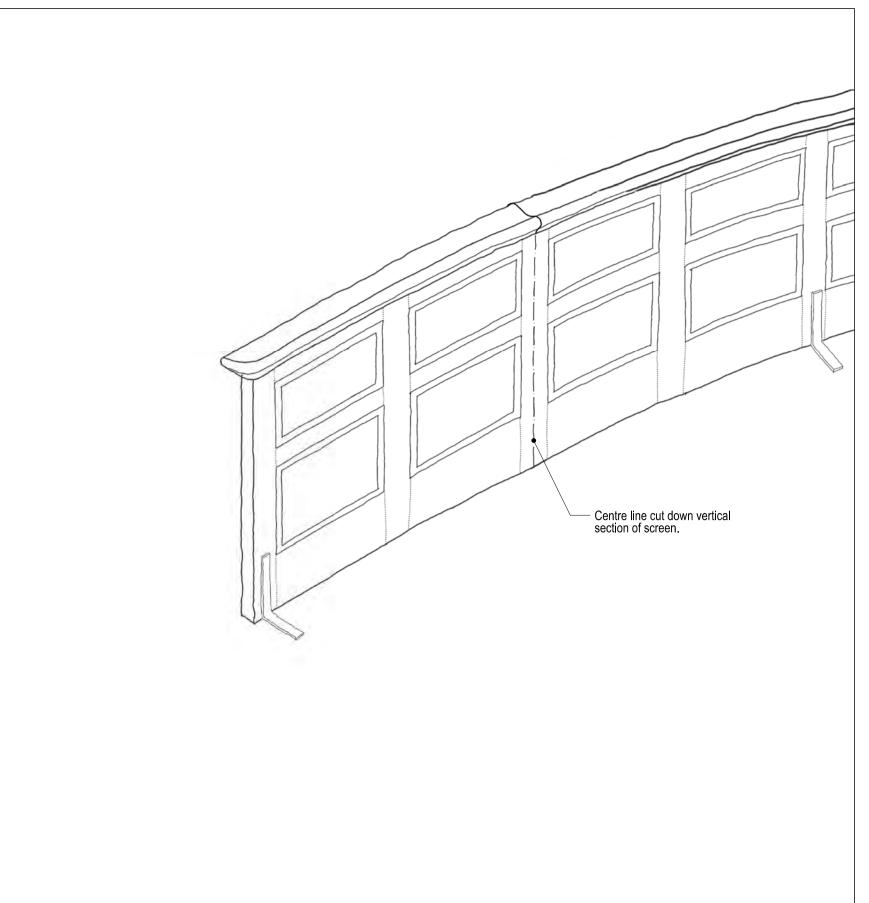


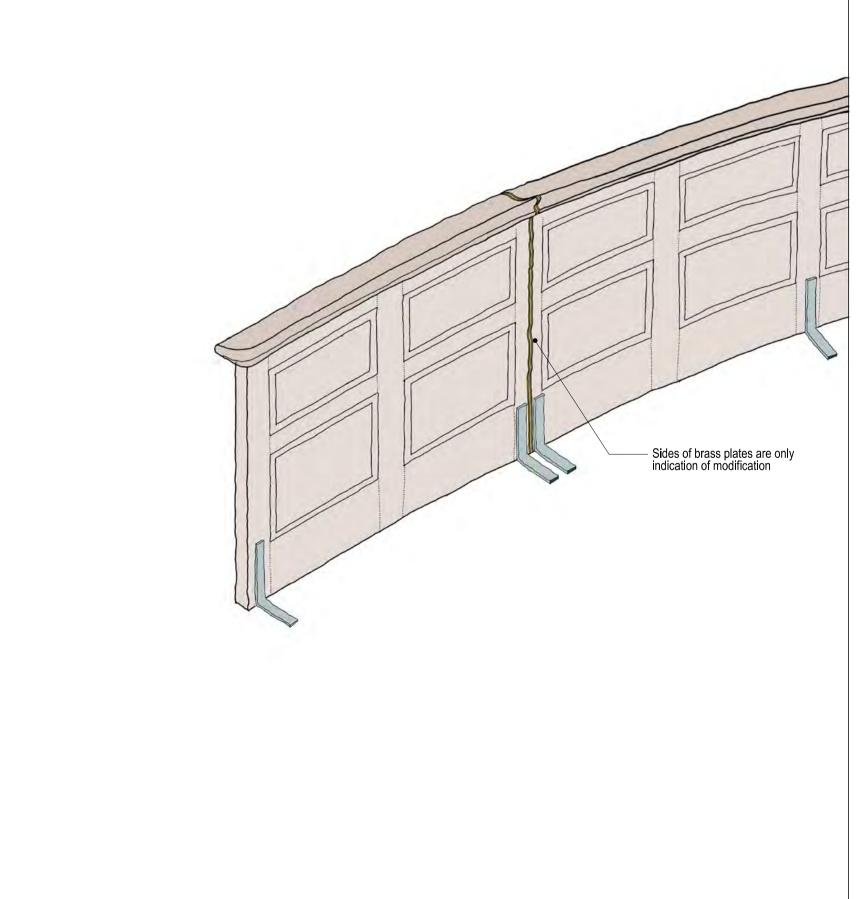
1 STEP - 01 Existing Dress Circle Corridor Screen



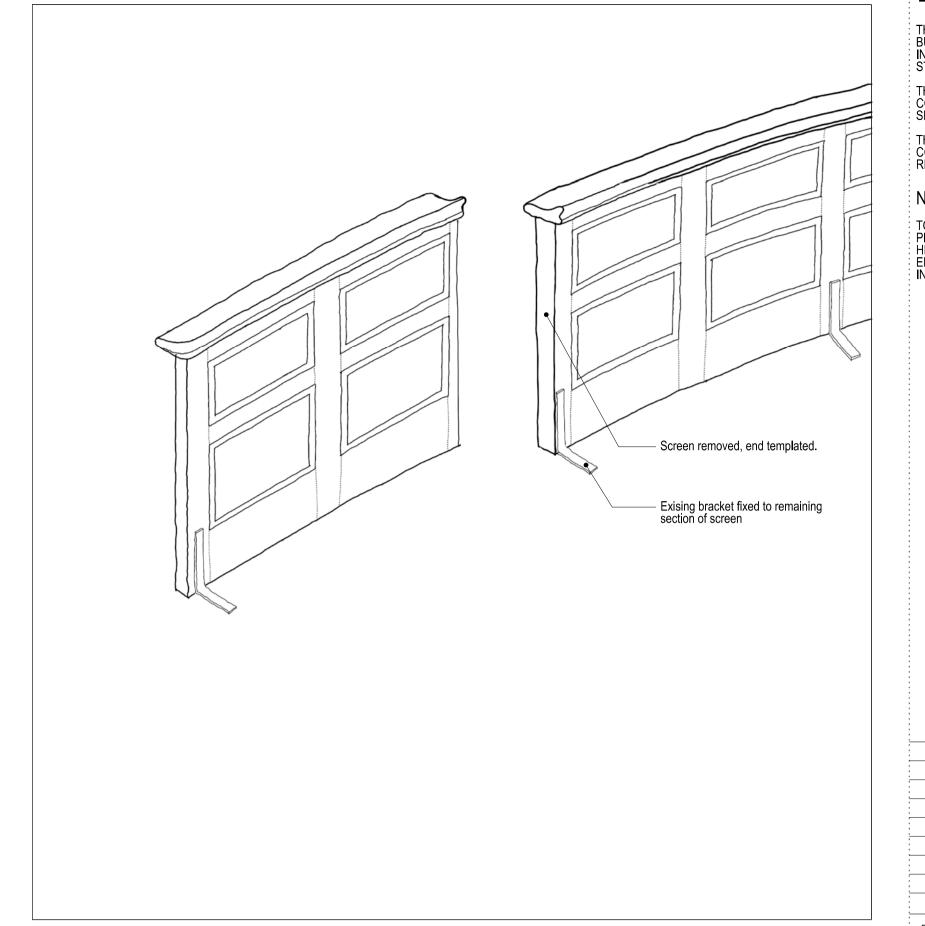
 $\frac{\text{STEP - 04}}{\text{Brass Plates Templated and fixed to face of cut screen.}}$ 



2 STEP - 02
Vertical post is cut along centerline



 $5 \frac{\text{STEP - }05}{\text{Screen - Re-fixed in Position}}$ 



3 STEP - 03 NTS
Support Brakets are amended

## DO NOT SCALE

THE CONTRACTOR IS TO CHECK AND VERIFY ALL BUILDING AND SITE DIMENSIONS, LEVELS AND SEWER INVERT LEVELS AT CONNECTION POINTS BEFORE WORK STARTS.

THIS DRAWING IS TO BE READ AND CHECKED IN CONJUNCTION WITH ENGINEERS AND OTHER SPECIALIST DRAWINGS & SPECIFICATIONS.

THE DRAWING AND THE WORKS DEPICTED ARE THE COPYRIGHT OF PAWLIK+WIEDMER LTD AND MAY NOT BE REPRODUCED EXCEPT BY WRITTEN PERMISSION.

NOTES

TO BE READ IN CONJUNCTION WITH DEMOLITION GA PLANS, SECTIONS, ELEVATIONS, FINISHES PLANS AND HERITAGE STATEMENT. REFER ALSO TO MEP ENGINEERS' STRIP OUT AND BUILDERSWORK INFORMATION AND LIGHTING LAYOUTS.

Rev	Date	Reason For Issue	

Key Plan

## pawlik+wiedmer

8-12 Creekside London SE8 3DX Iondon@pawlikwiedmer.com Reglstered In England & Wales No: 8155464 Registered Office: 27 Mortimer Street, W1T 3BL, UK

Phoenix Theatre
Charing Cross Road
Ambassador Theatre Group

Project Ash
Phoenix Theatre
Charing Cross Road

Dress CircleStanding ScreenModification Sequence

	PL	ANN	NG	j
_				

Project Number 559	May 2023	Checked By
Revision -	Scale @ ISO A1	Approved By

Drawing Number 559-PWL-ZZ-ZZ-DR-A-01\_415