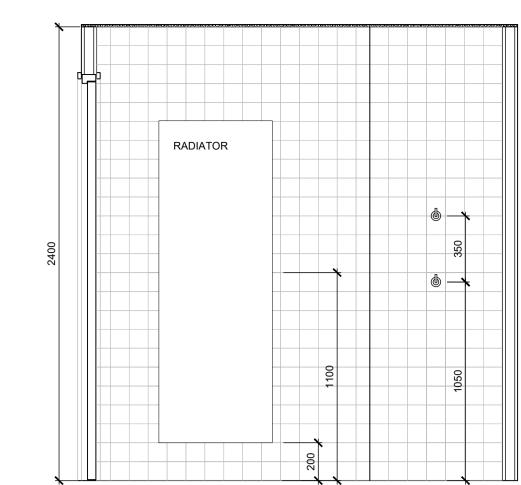
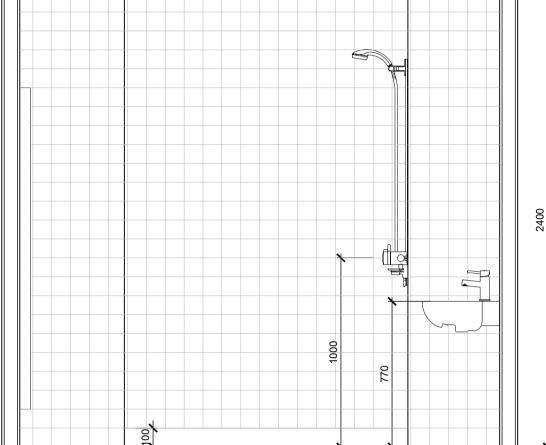


SCALE 1:20

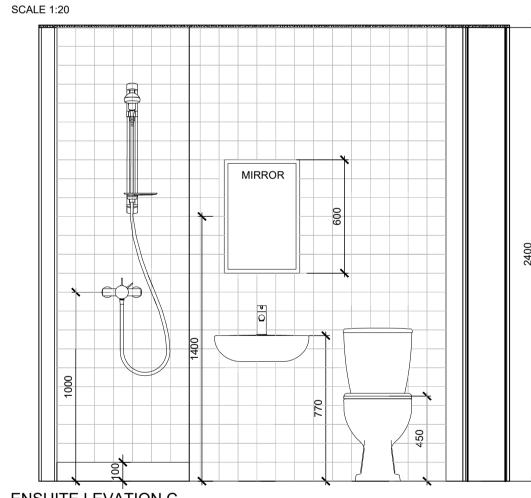
SCALE 1:20



ENSUITE ELEVATION A -SCALE 1:20



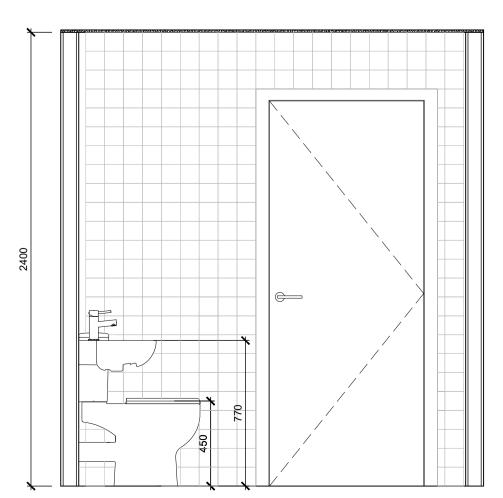
ENSUITE ELEVATION B-



ENSUITE LEVATION C-SCALE 1:20

ENSUITE ELEVATION D-

SCALE 1:20



NOTED@ A1 | 15.05.23 | NP SJM

TO THE WORKS BEING CARRIED OUT. ALL WORKS ARE TO BE IN ACCORDANCE WITH THE PLANNING APPROVAL AND ANY SUBSEQUENT APPROVED LOCAL AUTHORITY PLANNING

CORRESPONDENCE INCLUDING

ALL DIMENSIONS ARE TO BE CHECKED

ON SITE WITH ANY DISCREPANCIES REPORTED TO THE ARCHITECT PRIOR

GENERAL NOTES:

ALL WORKS ARE TO COMPLY WITH THE **BUILDING REGULATIONS, BRITISH** STANDARDS, CODE OF PRACTICE, AND ANY LOCAL STATUTORY REQUIREMENTS.

DRAWINGS, DOCUMENTS AND REPORTS.

ALL WORKS ARE TO COMPLY WITH **CURRENT HEALTH AND SAFETY** LEGISLATION, H.S.E. RECOMMENDATIONS/GUIDANCE AND THE CURRENT C.D.M. REGULATIONS.

THIS DRAWING IS TO BE READ IN CONJUNCTION WITH LEACH RHODES WALKER ARCHITECTS GENERAL ARRANGEMENT (L CODE) DRAWINGS, TOGETHER WITH RELEVANT DETAILED (A CODE) DRAWINGS AND SPECIFICATIONS.

FOR ALL STRUCTURAL WORKS REFER TO THE STRUCTURAL ENGINEERS INFORMATION.

FOR ALL MECHANICAL AND ELECTRICAL WORKS REFER TO THE MECHANICAL AND ELECTRICAL ENGINEERS INFORMATION.

FOR ALL ABOVE GROUND DRAINAGE WORKS REFER TO THE PUBLIC HEALTH ENGINEERS INFORMATION.

ALL PRODUCTS SPECIFIED ARE TO BE INSTALLED STRICTLY IN ACCORDANCE WITH THE MANUFACTURERS RECOMMENDATIONS, SPECIFICATION AND DETAILS.

DO NOT SCALE OFF THIS DRAWING

C LEACH RHODES WALKER 2001

drwn auth date

LeachRhodesWalker

info@lrw.co.uk | www.lrw.co.uk H.Q. 50 Dearmans Place Manchester M3 5LH Manchester

+44 (0)161 833 0211 +44 (0)207 993 1363 CLERKENWELL LIFESTYLE (UK) LTD

VINE HILL 8060 L(00)247

AFFORDABLE HOUSING APT TYPE B

planning ○ building regs ○ tender ○ prelim./comment ○ approval ● cons