
DETAIL 01 HANGING SIGN



Projecting Sign5mm flat cut aluminium shape, with gold brushed stainless steel fitted to both sides with added nodes for hanging.

1120mm(W) x 1150mm(H)

SIDE

Panel to be suspended from existing bracket.

(please note bracket will need to be inspected on survey to determine if its fit to support new sign.)

DETAIL 02 FASCIA LETTERS

FRONT

1500mm


265mm

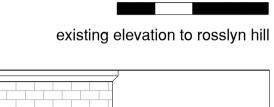
Fasica Signage

Built up 3D brushed gold stainless steel letters, as per logo supplied
1500mm wide. Threaded rods to rear.

Non illuminated.

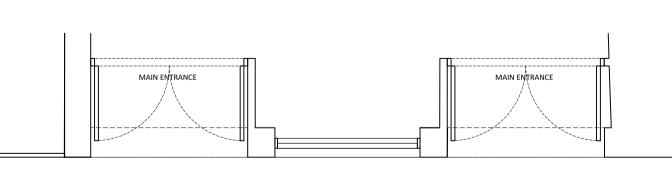
DETAIL 03 MENU BOX



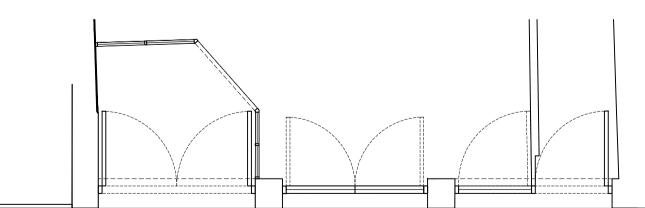








cafe hampstead





Cafe Hampstead 48 Rosslyn Hill Hampstead NW3 1NH

EXISTING & PROPOSED

Elevations & Details

PLANNING